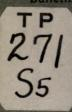
Bulletin 51



DEPARTMENT OF THE INTERIOR BUREAU OF MINES JOSEPH A. HOLMES, DIRECTOR

# THE ANALYSIS OF BLACK POWDER AND DYNAMITE





WALTER O. SNELLING AND C. G. STORM

BY



WASHINGTON GOVERNMENT PRINTING OFFICE 1913







Bulletin 51

.

DEPARTMENT OF THE INTERIOR BUREAU OF MINES JOSEPH A. HOLMES, DIRECTOR

# THE ANALYSIS OF BLACK POWDER AND DYNAMITE

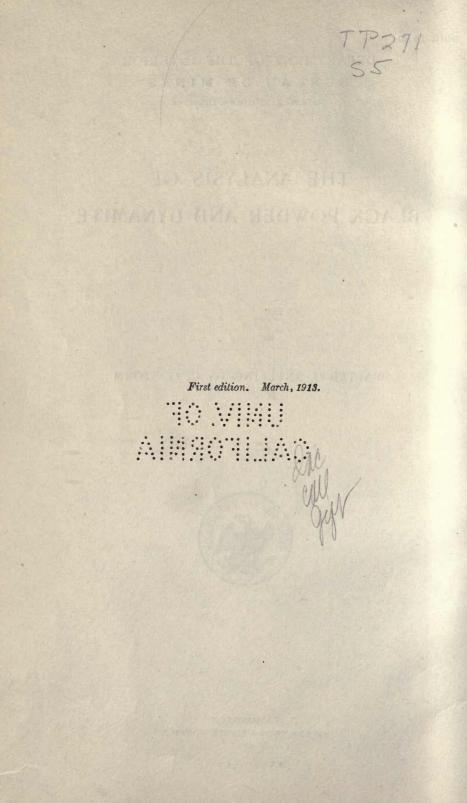
## WALTER O. SNELLING AND C. G. STORM

BY

Cat. as se



WASHINGTON GOVERNMENT PRINTING OFFICE 1913



## CONTENTS.

	Page.
n troduction	5
Dynamite	6
Physical examination.	7
Determination of gravimetric density	7
Test for liability of exudation	8
Forty-degree test for exudation	8
Pressure test for exudation	9
Centrifugal test for exudation	9
Test for stability	10
Abel test	10
Caramel standard tint paper	11
Preparation of paper for Abel test	12
Sampling	12
Chemical examination	16
Qualitative examination	16
Determination of moisture	19
In ordinary desiccators.	20
In vacuum desiccators	27
In a dry-air current	28
Summary	29
Extraction with ether	30
Reflux-condenser method	30
Suction method	32
Comparative extractions with anhydrous and U. S. P. (96 per cent)	
ether	33
Effect of moisture in dynamite on extraction with ether	34
Determination of nitroglycerin	35
The nitrometer	35
Procedure	38
Evaporation in the bell-jar evaporator	40
Determinations of sulphur, resins, etc	41
Extraction with water	43
Determination of alkaline nitrates	44
Determination of alkaline nitrates by means of the nitrometer	45
Extraction with acid	45
Determination of calcium	46
Determination of magnesium	46
Determination of zinc	46
Determination of starch	47
Examination of insoluble residue	49
Determination of wood pulp, etc	49
Determination of ash	50
Variations due to method of analysis	50
Discussion of analyses	52
Moisture	52
Nitroglycerin	52
Potassium nitrate	53
Calcium carbonate	53
Wood pulp	53



#### CONTENTS.

	Trapes
Gelatin dynamite	54
Sampling	54
Sulphur	55
Nitrocellulose	55
Ammonia dynamite	57
Low-freezing dynamite	61
Determination of nitrosubstitution compounds	61
Granulated nitroglycerin powder	64
Black powder	66
Physical examination	66
Granulation or average size of grains	66
Gravimetric density	67
Absolute density	67
Sampling	68
Chemical examination	69
Determination of moisture	69
Extraction with water; determination of nitrates	70
Extraction with carbon disulphide; determination of sulphur	72
Insoluble residue, charcoal	72
Determination of ash	72
Bureau of Mines method of analysis.	76
Publications on mine accidents and tests of explosives	77

## ILLUSTRATIONS.

PLATE I. A, Apparatus for Abel heat test; B, Centrifuge for exudation test of	Page.
dynamite	10
II. A, Wiley extractor; B, Gravimetric balance	32
III. Nitrometer	36
IV. A, Wood pulp No. 1; B, Wood pulp No. 2; C, Sawdust; D, In-	
fusorial earth No. 1; E, Infusorial earth No. 2; F, Crude fiber from	
wheat middlings	50
V. A, Cellulose (cotton); B, Nitrocellulose; C, Wheat flour (fine);	
D, Wheat flour (fine) and wood pulp; E, Wheat flour (middlings);	
F, Corn meal	52
FIGURE 1. Influence of temperature on determination of moisture in 60 per cent	
dynamite by desiccation over sulphuric acid	23
2. Results of desiccation of 60 per cent dynamite over calcium chloride	
and over sulphuric acid at room temperatures	25
3. Result of exposure of dry 60 per cent dynamite in a desiccator at	
33° to 35° C. without desiccating agent	26
4. Drying tube	30
5. Densimeter	68

## THE ANALYSIS OF BLACK POWDER AND DYNAMITE.

and any decomposition of the second provided and

By WALTER O. SNELLING and C. G. STORM.

## INTRODUCTION.

Although descriptions of the methods of analysis of explosives are to be found in many books on explosives, and in works on engineering chemistry or chemical analysis, most of these descriptions are incomplete and lacking in details. The methods of analysis employed in the laboratories of most explosives factories are frequently treated as trade secrets, and very little information is published from such laboratories.

This bulletin outlines the methods of analysis that are used by the Bureau of Mines in the examination of certain classes of explosives. The present form of most of these methods has been worked out in the bureau's explosives laboratory. The methods employed by Prof. C. E. Munroe were taken as a basis, and were elaborated to meet the demands incident to the treatment of complicated mixtures and to the development of the explosives art. A subsequent bulletin will discuss the methods of analysis of "permissible" explosives, many of the latter being of decidedly complicated character and requiring special treatment. This bulletin presents the methods of analysis of "ordinary" dynamite, and the ammonia, gelatin, low-freezing, and granular dynamites, and the common grades of black gunpowder and black blasting powder. The bulletin is published by the bureau for the information of all persons interested in explosives and their safe and efficient use in mining work.

As the term "ordinary" dynamite, though much used, has no conventional meaning, and may be used to cover a wide variety of compositions of matter, it may be noted that the standard dynamite used at the Pittsburgh testing station is a good example of the "ordinary" dynamite known in this country. This testing station dynamite has the following composition:

Composition of Pittsburgh testing station dynamite.

A CONTRACTOR OF TOWARD AND A DESCRIPTION OF A DESCRIPTION OF A DESCRIPTION OF A DESCRIPANTA DESCRIPTION OF A DESCRIPTION OF A DESCRIPTION OF A	Per e	ent.
Nitroglycerin		40
Sodium nitrate		
Wood pulp		15
Calcium carbonate		
	5	

#### ANALYSIS OF BLACK POWDER AND DYNAMITE.

As most permissible explosives contain only the constituents found generally in the various types of ordinary dynamite, the chemist will usually find it possible to analyze such explosives either wholly or partly by following the general methods of analysis here given for the type of explosive that seems most closely related to the one under examination. The methods of extraction with ether, with water, etc., here outlined are general methods which are applied with equal success to all classes of explosives, and therefore by the use of these general methods, following a thorough qualitative examination, little difficulty should be met except with those classes of permissible explosives that contain large amounts of salts holding water of crystallization, such as alum and magnesium sulphate, or those containing an unusual number of uncommon constituents. Even with such explosives, however, if the information desired is principally in regard to the percentages of explosive ingredients (nitroglycerin, ammonium nitrate, etc.), the methods outlined in this bulletin may be satisfactorily followed.

#### DYNAMITE.

"Ordinary" dynamite consists essentially of nitroglycerin absorbed in some porous material. Owing to its physical condition and its extreme sensitiveness to shock, liquid nitroglycerin is not suitable for use as an explosive in mining and quarrying, but when nitroglycerin is absorbed in a porous material a more or less plastic mass is obtained which is far less sensitive to shock than liquid nitroglycerin, although, when properly fired by means of a detonator, it retains most of the explosive properties of nitroglycerin. Among the many substances that have been used as absorbents for nitroglycerin are sawdust, wood pulp, ground mica, and infusorial earth (kieselguhr), or mixtures of these substances with alkaline nitrates and other substances.

It is usual to classify absorbents for nitroglycerin as active and inactive. Pulverized gunpowder, for example, or mixtures of wood pulp with sodium nitrate or other oxidizing agents, represent "active" absorbents, whereas mica, kieselguhr and similar materials, which play no part in the explosive reactions and which are employed merely to absorb or retain the liquid nitroglycerin, form the so-called "inactive" absorbents.

The type of dynamite most generally used to-day consists of nitroglycerin absorbed in a mixture of wood pulp and sodium nitrate, and to this mixture is usually added a small amount of some antacid such as calcium carbonate, magnesium carbonate, or zinc oxide. This antacid is added in the belief that it increases the stability of the resulting explosive by neutralizing such small amounts of free

acid as may be produced by the decomposition of the nitroglycerin during long storage.

The analysis of dynamite is best carried out by first separating, with ether or some other appropriate solvent, the nitroglycerin from the dope in which it is absorbed. After the nitroglycerin has been thus removed, the soluble nitrate in the dope may be removed by dissolving in water; the antacid may then be dissolved in dilute acid, and the residue insoluble in ether, water, dilute acid, etc., may be directly determined by weight.

In its simplest form, therefore, the analysis of dynamite consists in the removal of the constituent materials, one by one, through the use of appropriate solvents. Dynamites of the most complicated composition may usually be analyzed in this way, through selective solution. In the present paper the methods of analyzing ordinary types of dynamite are discussed, and those that have been found best in an experience covering several thousand analyses are stated.

## PHYSICAL EXAMINATION.

Upon receiving a sample of explosive for analysis it is desirable to record full information in regard to the size and weight of each cartridge, with a complete copy of any lettering that may appear on the wrapper. It is also advisable to record the nature of the outer wrapping paper (such as ordinary paper, parchmentized paper, or paper coated with paraffin), and whether the cartridge has been redipped; that is, placed in a paraffin bath after being filled. Whether a cartridge has been redipped can usually be determined by carefully opening the wrapper. If there is a greater thickness of paraffin near the edge where the sheet overlaps, or if the overlapping edge is attached to the adjacent portions of the paper by means of an adhering deposit of paraffin, it may be assumed that the cartridge has been redipped.

#### DETERMINATION OF GRAVIMETRIC DENSITY.

It is possible to determine approximately the gravimetric density or apparent specific gravity of a cartridge of explosive by measuring carefully the length and circumference of the cartridge, calculating from these figures the volume in cubic centimeters, and then dividing the weight in grams of the cartridge by this figure. However, experiments made at the bureau's explosives laboratory have shown that even with the most careful measurements the figures thus obtained are liable to be in error by as much as 10 to 20 per cent, a difference entirely too great to make the method permissible for exact work. With some redipped cartridges weighing in water has given satisfactory results, but cartridges seldom have a coating of paraffin so complete as to permit the use of this method. Accordingly a method was sought that would at all times give satisfactory results even with cartridges that had not been redipped.

The volume of the cartridge can be determined conveniently by using sand instead of water as the measuring material. A weighed glass cylinder about 30 cm. high and 5 cm. in inside diameter is filled with fine sand (preferably sea sand) that has been sifted through a 60-mesh sieve. A straight edge is drawn across the top of the cylinder, the level of the sand being left flush with the top edge, and the weight of the cylinder and contained sand is determined. From this weight the weight of the cylinder is subtracted and the result is the weight of the sand, which, divided by the weight of water required to fill the cylinder, gives the apparent specific gravity of the sand used. All the sand except enough to fill the cylinder to a depth of about 1 inch is now poured out, a weighed cartridge of the explosive is placed in the cylinder, and sand added until the cylinder is filled flush to the top as before, when it is struck with the straight edge and then the weight of cylinder and sand and cartridge is noted. From these figures the weight of sand displaced by the cartridge is found. This weight divided by the apparent specific gravity of the sand gives the volume of the cartridge. The weight of the cartridge divided by its volume gives its apparent specific gravity or gravimetric density. This determination leaves the cartridge in condition for use in sampling, if desired.

In making this determination care should be taken that the cylinder is filled each time in exactly the same manner, the sand being poured in slowly and not packed by jolting, shaking or otherwise. Repeated determinations of the weight of sand required to just fill the cylinder will prove that with proper care uniform results may be obtained; in practice this method has been found to be both rapid and exact.

### TEST FOR LIABILITY OF EXUDATION.

To determine whether there is liability of leakage of nitroglycerin from cartridges containing this explosive, it is always advisable to make an exudation test, which indicates the amount of nitroglycerin that may be lost by the explosive tested under prescribed conditions. The tests most commonly used for this purpose are the 40° test, the pressure test, and the centrifugal test.

#### 40° TEST FOR EXUDATION.

In the 40° test a cartridge of the explosive under examination is placed in a vertical position in an oven heated to 40°C. Some small perforations are made in the wrapper at the ends of the cartridge, and the cartridge is then placed on end on a small wire tripod in a

small glass beaker or cylinder. The whole is then placed for six days in an oven maintained at a constant temperature of 40° C. At the end of this time an examination is made to see if any leakage of nitroglycerin in the form of drops has occurred. Such leakage may be taken as evidence that there is too much nitroglycerin in the explosive for the amount of absorbent material present, or that the dope used is deficient in absorbing capacity.

#### PRESSURE TEST FOR EXUDATION.

Before the centrifugal test was employed, it was customary to use a pressure test for exudation which consisted in exposing a sample of the dynamite to a definite pressure produced by a weight on a lever arm, and determining the amount of nitroglycerin thereby forced out of the dynamite. Many modifications of this test have been tried, in which cotton, blotting paper, or other absorbent material have been used to hold the nitroglycerin forced out from the explosive. The pressure test is unreliable and hence is not satisfactory in use. For example, by this test an explosive that contains a certain amount of a mixture of sawdust and wood pulp shows less exudation than one in which the same amount of absorbent is used in the form of wood pulp alone, a result that is clearly incorrect, since the absorbing power of wood pulp is much greater than that of sawdust. The reason for the more favorable result when the absorbent contains sawdust is that the particles of sawdust are packed together to form a cellular mass, which incloses the particles of wood pulp holding the nitroglycerin, thereby in a great measure protecting them from pressure.

#### CENTRIFUGAL TEST FOR EXUDATION.

The use of centrifugal force as a means of measuring the completeness with which nitroglycerin is absorbed in an explosive was some years ago suggested to Col. B. W. Dunn, chief inspector of the bureau for the safe transportation of explosives, by T. J. Wrampelmeier, an inspector in that bureau, and a device for testing the value of this method was made use of by C. P. Beistle,<sup>a</sup> chief chemist of that bureau. The method employed was to place the explosive, together with a perforated disk of vulcanite and an absorbent material such as cotton, within a glass tube, the tube being then placed in a centrifuge. The increase in weight of the cotton after rotation was taken as a measure of the amount of nitroglycerin lost by the explosive during the process. This apparatus gives much more satisfactory results than the former methods of testing by pressure alone, but owing to the fact that the cotton becomes compressed during rotation, thus changing the position of the vulcanite disk, the apparatus at

e Report of chief inspector of the bureau for the safe transportation of explosives, February, 1909.

times gives discordant results, and the figures from tests of any two explosives are not proportional to the relative tendency toward leakage of nitroglycerin under normal conditions.

One of the authors designed a centrifuge attachment which is now being used with reliable results by the Bureau of Mines. This apparatus is shown in Plate I, A. Two samples of the explosive are placed in ordinary porcelain Gooch crucibles, without mat, the crucibles being held above two other nonperforated crucibles in the manner shown. A small amount of cotton is placed in each of the lower crucibles to receive the exuded nitroglycerin, and the loss by exudation is determined by weighing the crucibles containing the explosive before and after rotation. The circle of rotation made by the bottom of the crucibles is 14 cm. in diameter, and the standard velocity of rotation is 600 revolutions (30 turns of the handle) per minute. The usual test consists in placing 8 grams of explosive in each of the upper crucibles. and determining the loss in weight after rotating at the velocity of 600 revolutions per minute for 5 minutes at a temperature of about 20° C. If the explosive does not lose more than 5 per cent in weight it is considered to have satisfactory absorbing capacity, but if more than 5 per cent is lost its absorbent properties are considered deficient, and in the transportation or use of such an explosive there is considered to be liability of accident.

#### TEST FOR STABILITY.


Many tests have been proposed for determining the stability of explosives under the influence of heat, and much has been written in regard to the comparative accuracy of these different tests. This field is now being investigated by the bureau, and a special report thereon will be issued. At present all mining explosives examined by the bureau are tested for stability by means of the Abel heat test.


#### ABEL TEST.

The Abel stability test depends upon the fact that when potassium iodide is decomposed in the presence of starch, the iodine liberated reacts with the starch to form a colored body. The explosive to be tested is placed in a stoppered test tube and heated in a constanttemperature bath until the oxides of nitrogen liberated as decomposition products make a brownish color on a strip of potassium iodide starch paper suspended in the tube above the explosive. The stability of the explosive is judged by the time required for the production of a coloration of a standard intensity. The apparatus used in the Abel test is illustrated in Plate I, A.

Two grams of explosive in its original condition, without preliminary drying or preparation other than thorough mixing, is placed in


BULLETIN 51 PLATE 1





A. CENTRIFUGE FOR EXUDATION TEST OF DYNAMITE.

BUREAU OF MINES



a glass tube. The tube is of standard dimensions as follows: Length, 14 cm. (5½ inches); inside diameter, not less than 1.27 cm. (½ inch); outside diameter, not more than 1.59 cm. ( $\frac{5}{8}$  inch); thickness of the glass, about 1.2 mm. ( $\frac{3}{64}$  inch). The tube is closed by a clean, tightly fitting cork stopper, through which passes a glass rod provided with a platinum hook, fused into the lower end for holding the test paper. The test papers, in pieces about 2.5 cm. (1 inch) by 1.0 cm. ( $\frac{3}{8}$  inch), are hung on the platinum hooks (forceps being used in handling) and the upper half of each strip of test paper is moistened with a solution of equal volumes of pure glycerin and water.

The test paper used is potassium iodide starch paper, similar to that prepared by Eimer & Amend (Frankford Arsenal formula), or prepared by a standard method as described below. The heat-test bath is placed so that a good light—not direct sunlight—is transmitted through the test papers to the operator. The bath temperature is maintained constant within  $0.5^{\circ}$  C. of the desired temperature (71° C.), the thermometer being so immersed that the bottom of the bulb is 2½ inches below the top of the bath.

All determinations are made in duplicate. The shorter time required to bring one of the two test papers to the prescribed tint determines the test of the explosive, except in case of wide variation in results, when two or more additional samples are tested.

After each test the cork stopper of each tube is either discarded or carefully washed and dried and in any case is frequently renewed. The tube and the rod are carefully cleaned after each test, ether or other solvent being used to remove nitroglycerin, etc. They are then washed with water, and finally rinsed with distilled water. All the parts of the apparatus are dried in a steam oven at 100° C. The apparatus is at all times protected from laboratory fumes.

The tube is inserted to a depth of 2½ inches below the top of the bath, the water in the bath being within one-fourth inch of the top. The time of placing the tube in the bath is recorded, and the test is considered completed on the appearance of a brownish line at the lower edge of the moist portion of the paper, of the same intensity as the line on a standard-tint paper prepared as described below. It should be noted, however, that the brownish color on the test paper may at times be spread over a considerable portion of the paper, not forming a sharp, well-defined line. The operator should judge what would be equivalent to the standard tint over a width of one-half to 1 mm.

Caramel standard tint paper.<sup>a</sup>—The tint paper used as a standard color comparator for the test is made as follows: A solution of caramel in distilled water is prepared, of such concentration that when diluted to 100 times its volume (10 c. c. diluted to 1 liter) the tint of the solution equals that produced by the Nessler test on adding 2 c. c. of Nessler reagent to 100 c. c. of water containing 0.000075 gram of NH<sub>3</sub>, or 0.0002305 gram of NH<sub>4</sub> Cl. With a fine brush or pen dipped into this caramel solution fine lines are drawn on strips of filter paper (Schleicher and Schüll, 597). These strips are cut to the size of the regular test papers (1 inch by  $\frac{3}{4}$  inch) so that the brown line crosses each piece near the middle of its length. The line should be  $\frac{1}{2}$  to 1 mm. in width when dry. A piece of this standard tint paper should be placed in an empty tube beside those being tested, so that a comparison of color may be made.

Preparation of test paper for Abel test.<sup>a</sup>—The paper used in preparing the test paper is Schleicher and Schüll's filter paper 597. This is cut in strips about 6 by 24 inches, and after being washed by immersing each strip in distilled water for a short time is hung up to dry overnight. The cords on which the paper is hung are clean and the room is free from fumes. The washed and dried paper is dipped in a solution prepared as follows:

The best quality of potassium iodide obtainable is recrystallized three times from hot absolute alcohol, dried, and 1 gram dissolved in 8 ounces of distilled water. Cornstarch is well washed by decantation with distilled water, dried at a low temperature, 3 grams rubbed into a paste with a little cold water, and poured into 8 ounces of boiling water in a flask. After being boiled gently for 10 minutes, the starch solution is cooled and mixed with the potassium iodide solution in a glass trough.

Each strip of filter paper is immersed in the above-mentioned mixture for about 10 seconds and is then hung over a clean cord to dry. The dipping is done in a dim light and the paper left overnight to dry in a perfectly dark room. Every precaution is taken to insure freedom from contamination in preparing the materials and from laboratory fumes that might cause decomposition. When dry the paper is cut into pieces about  $\frac{3}{5}$  by 1 inch and is preserved in the dark in tight glass-stoppered bottles, the edges of the large strips being first trimmed off about one-fourth inch to remove portions that are sometimes slightly discolored. When properly prepared the finished paper is perfectly white, any discoloration indicating decomposition due to contamination.

### SAMPLING.

The first step to be taken in the analysis of dynamite, as with any other material, is the careful preparation of a sample. Dynamite is offered in commerce in the form of cylindrical "sticks" or cartridges, usually three-fourths inch to  $1\frac{1}{2}$  inches in diameter and 8

• Storm, C. G., Proc. 7th Inter. Congress Applied Chem. 1909; Jour. Ind. and Eng. Chem., vol. 1, 1909, p. 802.

inches long. For special work dynamite is made in cartridges up to 5 inches in diameter, but owing to restrictions in railroad transportation the length of cartridges of dynamite does not vary greatly, and cartridges over 8 inches long are unusual.

A cartridge of dynamite consists of a c vering of paper, sometimes waxed or parchmentized and often coated with paraffin, within which the dynamite is more or less tightly packed to give it the density desired. In the manufacture of dynamite the paper "shell" is first made, and is then packed with the explosive, after which the cartridge is sometimes "redipped," by which is meant that the cartridge is plunged into a bath of paraffin heated slightly above its melting point. The paraffin closes any openings in the wrapper and tends to make the cartridge waterproof. This operation of "redipping" is of interest in connection with the analysis of explosives chiefly because of the opportunity it affords for the entrance of paraffin into the explosive. When a paper shell is not perfectly made some paraffin is apt to find its way through the paper shell and be absorbed by the wood pulp. In sampling, care should always be taken to remove any paraffin that has found access through the ends of the cartridge, since obviously such paraffin is not to be considered as a normal constituent of the explosive, and care should also be taken in unwrapping the cartridge to prevent scales and flakes of paraffin from becoming mixed with the sample.

The best method of sampling consists in opening the wrapper of each cartridge, spreading it out and cutting off from 3 to 5 cm. from each end of the roll of explosive thus exposed. These ends are rejected and the remainder carefully broken up to form a homogeneous mass. When a sample representing a large quantity of powder-for example, a day's output of a factory-is to be prepared, a number of cartridges are taken from different mixings, the central portions of each cartridge are selected in the manner described, and these portions are finely broken up in a large porcelain evaporating dish or on a sheet of paraffined paper. The mass is carefully stirred with a clean spatula, or is rolled from side to side upon the paraffined paper in the manner usually followed in preparing a sample of ore for assay. The stirring of the sample, or its rolling back and forth upon the paraffined paper, should occupy not less than five minutes, and the best results are obtained from such sampling when the explosive has been previously broken up to as fine a meal as possible by crumbling in the fingers or by gentle pressure with the spatula. A spatula suitable for this purpose is made of horn, or of wood saturated with paraffin so that it will not absorb nitroglycerin.

From the large sample prepared as described a sample of 50 to 100 grams is taken by selecting small portions from different parts of the mixed material, mixing these portions, and placing the mixture in the sample bottle.

In preparing a sample of dynamite there are several factors that must be constantly borne in mind. If a thoroughly mixed sample is prepared and allowed to remain for some time in a sample bottle, a segregation occurs, and the lower portions of the material in the sample bottle become richer in nitroglycerin at the expense of the upper portions. In some dynamites, particularly one that contains almost as much nitroglycerin as its absorbent base can hold, this change occurs rapidly, and may make a difference of several per cent in a few days. The tendency to segregate is greatest in a tall bottle, and is favored by warmth, the action taking place several times as rapidly at 30° C. as at 20° C. An indication of the amount of segregation that is possible in dynamite is seen from the results of the following experiment:

A sample of dynamite was prepared by carefully breaking up and sampling two sticks of 60 per cent dynamite, about 300 grams being taken and placed in an ordinary bottle of 250 c. c. capacity (diameter about 6 cm., height about 14 cm.). At the time the sample was placed in the bottle the analysis of the material gave the following results:

Analysis of 60 per cent dynamite.

#### [W. C. Cope, analyst.]

The party with the providence at a realizable build and the brack and	
Moisture	1.40
Nitroglycerin	60.60
Potassium nitrate	18.64
Calcium carbonate	
Wood pulp	18.11

At the end of 10 days' exposure to a temperature of  $32^{\circ}$  to  $33^{\circ}$  C. (average,  $32.5^{\circ}$  C.) samples were taken from the top, middle, and bottom of the material in the bottle, and the following results were obtained:

Analyses of different parts of exposed sample of 60 per cent dynamite.

[W. C. Cope, analyst.]

Constituents.	Sample from top.	Sample from middle.	Sample from bottom.
Moisture. Nitroclycerin. Potassium nitrate. Calcium carbonate. Wood pulp.	1.25 59.46 19.91	Per cent. 1.16 60.55 18.44 1.33 18.52	Per cent. 1.17 62.86 17.42 1.26 17.29

Another experiment was made to illustrate segregation in cartridges themselves.

Whole cartridges of 40 per cent, 45 per cent, and 60 per cent dynamite were placed upright (on end) in a constant-temperature oven at 40° for a period of four weeks, the cartridges being supported by small wire tripods within glass cylinders. Pinholes were punched in the bottom of the wrappers to allow the escape of any accumulation of nitroglycerin, but no such leakage occurred.

At the end of four weeks samples were taken from the top and bottom of each cartridge, each sample representing about a 2-inch length of cartridge. The following results of analyses of these samples show the segregation of the nitroglycerin:

Analyses of parts of samples of dynamite left standing on end for four weeks at 40° C.

Grade of dynamite, per cent	40	45	60
Part of cartridge sampled.	pled. Nitroglycerin		n.
TopBottom	Per cent. 38.20 40.96	Per cent. 45.07 47.98	Per cent. 57.2 63.2

[J. H. Hunter, analyst.]

From the above described experiments it will be seen that the sampling of dynamite involves problems not met in the preparation of ore for assay.

To determine any possible segregation due to nitroglycerin adhering to the dish in which a sample is mixed, 500 grams of dynamite was mixed in a large evaporating dish, and, when thorough mixing had been effected, was poured on a piece of paraffined paper. An analysis was then made of the large sample upon the paraffined paper, and the material adhering to the sides of the evaporating dish was removed by means of ether and analyzed. It was found that there was little difference between the composition of the two samples. It has been suggested that considerable changes in the moisture content of dynamite can occur during sampling, but this opinion does not seem correct. In the factory dynamite is usually mixed in an open mixer exposed to the atmosphere; consequently the percentage of moisture taken up or lost in the short length of time that the explosive is exposed to the air during sampling should be proportional only to the difference between the hygrometric condition of the air at the time the dynamite was made and that at the time it was sampled. To investigate this question further an experiment was made as follows:

Two cartridges of one-half pound (226 grams) each were mixed together quickly, and with as little exposure to the air as possible. This original sample was found to contain 1.10 per cent moisture. A 100-gram portion of this large sample was then mixed on a large watch glass for 10 minutes on a damp day when the humidity of the air as determined by hygrometer readings was 75 per cent. Another 100-gram portion was similarly treated on a dry day when the humidity was only 19 per cent. Determinations of moisture were then made on these two portions with the following results:

Effect of exposure during sampling on moisture content of dynamite.

Treatment of sample.	Moisture.
Without undue exposure	Per cent. 1.10
Without undue exposure	1.25 1.10

From these results it will be seen that the condition of the atmosphere has little effect on the moisture content of a sample when the sampling is done with reasonable dispatch and when atmospheric conditions are not abnormal.

#### CHEMICAL EXAMINATION.

#### QUALITATIVE EXAMINATION.

When no information is available as to the class to which an explosive to be analyzed belongs, a complete qualitative analysis is desirable, so that the proper methods of quantitative separation may be followed.

For the qualitative examination of a dynamite of any type a sample of 20 to 25 grams is most convenient. The sample is placed in a 1-inch test tube, which is then filled to about two-thirds of its depth with ether, stoppered, and well shaken. The ether is decanted through a filter paper and fresh ether is added to the tube. This treatment is repeated several times, and the residue is finally transferred to the filter and again washed with fresh ether. After the ether is drained off, the filter paper with its contents is removed from the funnel, spread out on a glass plate, and placed in a drying oven for a short time until nearly all the ether has evaporated. The dry residue is transferred from the filter back to the test tube, and is then ready for treatment with cold water, to remove the watersoluble constituents.

The ether solution is evaporated on a steam bath or electric heater at a low temperature until all odor of ether has disappeared. If the evaporation has caused the deposition of water in the beaker with the extract, this water is removed by placing the beaker in a vacuum desiccator for an hour or two. The presence of nitroglycerin is readily noted, the characteristic oily appearance of nitroglycerin and its viscosity serving to identify it. A convenient chemical test is to mix a drop of the heavy liquid, supposed to be nitroglycerin, with 1 or 2 c. c. of concentrated sulphuric acid in a test tube, and then to add about 1 c. c. of mercury. No stopper of any sort should be placed in the tube, but it should be shaken quickly from side to side so as to cause intimate contact of the mercury with the acid mixture. For 1 or 2 minutes little effect will be observed, but after a short time there will be noted, if the material under examination is nitroglycerin, the evolution of bubbles of gas from the liquid at the point where it comes in contact with the mercury. and the characteristic smell of nitrogen oxides will be noted. The nitric oxide (NO) produced is colorless, but upon coming in contact with the air it turns red or reddish-brown, forming nitrogen peroxide (NO<sub>2</sub>). A simpler test for the presence of nitroglycerin, though by no means so satisfactory as the one just described, consists in taking up a small amount of the liquid in a capillary glass tube, and holding it cautiously in a flame. A strong detonation will result if the liquid is nitroglycerin. It is of course evident that there should be not more than a tiny fraction of a drop of nitroglycerin used in such a test, the best results being obtained when a very thin and small capillary is used, containing not more than 0.01 of a drop of the liquid tested.

If sulphur is present in the ether extract it will crystalize in needles or small granular masses in the residue upon the evaporation of the ether. The crystals of sulphur can be removed, washed free from nitroglycerin with a little acetic acid (70 per cent or glacial), after which they should be washed with water, dried, and heated over a flame. The odor of sulphur dioxide (SO<sub>2</sub>) will identify the crystals as sulphur. Trinitrotoluene appears as long yellowish needles, which may be recrystallized from alcohol and identified by their melting point (80° C.), or by the color test with potassium or sodium hydroxide.<sup>a</sup> This color test is valuable as a means of identifying many of the nitrosubstitution products, although in a mixture the color produced by one constituent may completely hide the others. For example, the wine-red color obtained from trinitrotoluene may prevent the identification of other nitrocompounds that may be present. The test may be made directly on a portion of the ether extract, since the presence of nitroglycerin does not in any way interfere. The sample under examination is dissolved in 2 to 3 c. c. of acetone or methyl alcohol, and a few drops of 10 per cent potassium or sodium hydroxide added. The characteristic colors produced by various nitrosubstitution compounds are shown in the table following.

Substance.	Form.	Color of solution.	Result of addition of alkaline solution.
Mononitrobenzene. Dinitrobenzene. Trinitrobenzene Mononitrotoluene (ortho) Mononitrotoluene (meta) Mononitrotoluene (para) Dinitrotoluene.	do	Colorless. Faint yellow Colorless to pale yellow. do do do do	No effect. Purple-rose, turning to deep elaret. Rich purple-brown. No effect. Slight yellow. No effect. Gradual evolution of azure
Trinitrotoluene Mononitronaphthalene Dinitronaphthalene Trinitronaphthalene. Tetranitronaphthalene. Pierie acid	do do do	do Pale yellow do do Golden-yellow	

Color reactions of nitrosubstitution products with alkalies.

Rosin, vaseline, paraffin, oils, etc., are found in the extract, after evaporation of the ether, as a dark-colored, greasy mass on the surface of the nitroglycerin or adhering to the walls of the beaker. Small amounts of resins and oils are generally found in the extracts from ordinary dynamite, these being normal constituents of the wood pulp, flour, or similar absorbents. The amount of such materials present is usually too small to be of any importance, and where only small traces are found they may best be disregarded. If it is desired to identify such materials the method for quantitative determination described later may be followed.

The water solution is examined for sodium, potassium, ammonium, zinc, the nitrate ion, etc. The qualitative and quantitative tests for these elements are discussed fully in all textbooks of analysis, and accordingly need not be repeated here. In ordinary qualitative work the writers have found the ring test for nitrates, with the use of the nitrometer in any doubtful case, to be most satisfactory; potassium and sodium are best identified by the color they impart to the flame of the Bunsen burner, viewed through at least two thicknesses of cobalt glass. The best test for ammonium is the evolution of ammonia by reaction with calcium oxide or sodium hydroxide. Small quantities of iron, aluminum, chlorides, sulphates, etc., are generally found in all dynamites as impurities from the raw materials used.

The residue insoluble in water is treated with cold dilute hydrochloric acid; effervescence, if noted, is an indication of the presence of a carbonate, and the usual tests are then made for  $CO_2$ . The acid extract after filtering is tested for calcium, magnesium, zinc, etc., whose carbonates or oxides may have been present in the powder as antacids.

The residue insoluble in water and dilute acid is best examined under the microscope, a magnification of 30 to 50 diameters being most convenient for all ordinary work. The identification of starch, cereal products, wood pulp, sawdust, kieselguhr, nitrocellulose, etc., is discussed in another part of this paper.

A starch test is readily made by heating a portion of the material to boiling with dilute acid, cooling and adding a drop of iodine solution, this operation producing an intense blue coloration if starch is present.

## DETERMINATION OF MOISTURE.

The moisture present in dynamite may be determined in the following ways:

(a) By drying in a desiccator over sulphuric acid, calcium chloride, or other suitable drying agent without vacuum.

(b) By drying in a desiccator with vacuum.

(c) By passing dry air through the sample.

These methods have been carefully studied, and the first method, drying over sulphuric acid in a desiccator, has been found to have the widest application, and to be the most desirable in the analysis of explosives. In the determination of moisture in a sample of dynamite a number of important factors should be considered in order that accurate results may be obtained. The weight of the sample, the manner in which the sample is spread upon the watch glass, the size and type of desiccator, the exposed area of the desiccating agent, as well as its quantity and condition and the temperature at which the desiccation is carried out—all have an important bearing on the loss of weight resulting from desiccation, and unless care is taken moisture determinations made at different times on the same sample of dynamite will frequently give somewhat different results, owing to the slight variations in some of the above-named factors.

Preliminary studies were made to determine the amount of dynamite that is most suitable for the determination of moisture, and the thickness with which the sample should be spread upon the watch glass. The results of these tests showed that a sample of less than 2 grams of explosive is unsatisfactory, owing to the errors introduced, for example, by particles of material being carried away by the air during weighing, or upon opening the desiccator. When more than 2 grams of sample was taken the length of time required to effect thorough drying was unduly long; and consequently 2 grams of material, spread evenly on the concave surface of a 3-inch watch glass, was deemed the best amount for the determination. When only one or two analyses have to be run at a time, it is convenient to use a separate 5 or 6 inch desiccator for each sample, the bottom of the desiccator containing about 50 to 75 c. c. of concentrated sulphuric acid, and the watch glass being held by a triangle at a convenient and suitable distance above the acid. Objections have been raised <sup>a</sup> to the use of sulphuric acid as a desiccating agent in the determination of moisture in dynamite. The experience of the writers has shown these objections to be without grounds.

When a number of determinations are being made at the same time it is convenient to use larger desiccators, and the 10-inch size has been found to be satisfactory, five watch glasses being conveniently held at one time in such a desiccator.

#### IN ORDINARY DESICCATORS.

The period required for desiccation of a sample of dynamite in an ordinary desiccator is about 3 days or 72 hours. The first 12 hours within the desiccator reduces the moisture content to a very low percentage, but it has been found desirable to allow all samples to remain a further period of 60 hours, as the remainder of the moisture is slowly removed. The loss in weight, at the end of three days. of the 2-gram sample of dynamite on the watch glass is taken as moisture. After three days' drying, small amounts of moisture are still present, particularly in the wood pulp, but drying longer than three days has not been found desirable in ordinary analytical work. By long-continued desiccation, over either calcium chloride or sulphuric acid, a further gradual loss occurs which is evidently due to volatilization of nitroglycerin, and the amount of this loss varies with the temperature. Taking the loss of weight at the end of three days as representing moisture has been found to give uniform results in the case of dynamites of most varied composition, and has been adopted in the bureau's laboratory as a standard method. although it is impossible to say that at the end of any definite time all moisture has been removed from the sample and that further loss is due to volatilization of nitroglycerin.

Care should always be taken to spread the sample in a thin and uniform layer over nearly the entire surface of the watch glass, and the spreading should be done as quickly as possible to prevent undue exposure to the atmosphere. Experiments in which different sizes of desiccators (4-inch to 9-inch) were used showed that the rate of drying increased as the ratio of acid surface to powder surface increased, but that in three days the loss in all cases was practically the same. The effect of such variation is shown in the following table of results of tests of explosives containing amounts of moisture greater than that in ordinary dynamite. The table also shows a comparison between the efficiencies of two types of desiccators the Scheibler, or ordinary type, which contains the acid in the bot-

ELSTATIST & YO DIN

SET STREETED BUILD TO BE

a Gody, L., Traite théorique et pratique des matières explosives, 1907, p. 382; Guttmann, O., Schiessund Sprengmittel, 1900, p. 162.

tom below the sample, and the Hempel type in which the acid is contained in the top or cover, above the sample. With an acid surface about 75 per cent as great as in the ordinary type the Hempel desiccator appears to be slightly more efficient than the Scheibler.

Results of moisture determinations showing effect of variation in acid surface and in type of desiccator.

Type of desiccator		Scheibler.	Schelbler.	Hempel.
Size of desiccator		4-inch.	9-inch.	6-inch.
Area of acid surface (approximate)		{ 7 square inches.	50 square inches.	38 square inches.
Name of explosive.	Time of drying.		ontent deter oss of weight	
Explosive As	Hours. 6 12 44 48 72 2 5  48 72 5  6 12 24 48 72 5  72 5 72 5 72 72 5 72 72 72 72 75 75 75 75 75 75 75 75 75 75	$\begin{array}{c} Per \ cent. \\ 5, 73 \\ 8, 82 \\ 10, 06 \\ 10, 52 \\ 10, 66 \\ 1, 89 \\ 4, 09 \\ 5, 34 \\ 5, 49 \\ 5, 50 \end{array}$	Per cent. 9.84 10.11 10.33 10.63 10.68 	Per cent. 9. 97 10. 22 10. 43 10. 65 10. 79 3. 18 4. 88 5. 51 5. 60 5: 63

a Arbitrary designation of sample.

The quantity of acid used in the desiccator must also be considered, because the dilution of the acid by the absorbed moisture is dependent upon the amount of acid present. In general, the acid contained in a desiccator does not require frequent renewal, and when from 50 to 75 c. c. of concentrated sulphuric acid  $(H_2SO_4)$  is used in the desiccator the renewal of this material once each month or once every two months is all that is necessary.

The following experiment illustrates the effect of dilution of the sulphuric acid by the absorption of considerable moisture from powder samples. Two samples of the same dynamite were desiccated in similar desiccators, one containing 75 c. c. of 96 per cent sulphuric acid, the other the same volume of 90 per cent sulphuric acid. In three days the losses of moisture were 1.10 per cent and 1.02 per cent, respectively, and in five days 1.17 per cent and 1.05 per cent, respectively. In order that 75 c. c. of 96 per cent acid could become diluted to 90 per cent by the absorption of moisture from dynamite samples, it would be necessary that all of the moisture from about 460 2-gram samples of dynamite, each containing 1 per cent moisture, be absorbed by the acid. It is therefore obvious that the acid in the desiccators will not become diluted enough in one or two months to lose appreciably its affinity for moisture. The effect of temperature on the moisture determination is shown in the following experiments, made with a 60 per cent dynamite. Three determinations of moisture were made on the same sample at widely different temperatures. Two grams of the sample in one desiccator were placed in an incubator, the temperature of which, by means of a thermostat, was regulated to a range of  $36^{\circ}$  to  $38^{\circ}$  C. (96.8° to 100.4° F.). A second desiccator containing another 2 grams of the sample was placed out of doors, the temperature varying during the experiment from  $-23^{\circ}$  to  $2^{\circ}$  C. ( $-9.4^{\circ}$  to  $35.6^{\circ}$  F.). A third desiccator containing a third 2-gram portion of the sample was left at room temperature, which varied from  $17^{\circ}$  to  $25^{\circ}$  C. ( $63^{\circ}$  to  $77^{\circ}$ F.). In each of these experiments the 2-gram parts of the sample were spread upon 3-inch watch glasses, each watch glass being placed in a separate 4-inch desiccator containing 75 c. c. of fresh sulphuric acid. The results are tabulated below:

Results of tests to determine the moisture content of dynamite, showing the influence of temperature.

1	189 BE	2		3	4		5	i n mai	6
Sample No.	Temperature.			Dama	Loss of	Ether extract.		Nitroch	monin in
	Maxi- mum.	Mini- mum.	Mean.	Days, exposed.		By loss.	By direct weight.	ether e	ycerin in xtract.ª
Ascibble Indines	° C.	° C.	° C.	$ \begin{bmatrix} 3\\ 6\\ 7 \end{bmatrix} $	Per cent. 1.00 1.06	Grams.	Grams.	Grams.	Per cent.
de malet	25	17	21	{ 7 10 13 3	1.06 1.19 1.31 1.69	1. 2158	1, 2126	1. 2051	60.26
2	38	36	37	67	2.49 2.74 3.54 4,12	1, 1563	1, 1522	1, 1397	56.99
3	$ \left\{\begin{array}{c} -7 \\ -3 \\ 0 \\ 2 \\ 20 \end{array}\right. $	$-16 \\ -23 \\ -14 \\ -9$	-9	$ \begin{bmatrix} 10 \\ 13 \\ 3 \\ 6 \\ 7 \\ 10 \end{bmatrix} $	0. 60 0. 72 0. 67	Series on the	ti nali	the si-	i nódal
internet see	1 20	18	19	13	1.03	1. 2243	1.2220	1.2114	60.57

a Determined by nitrometer.

After the weighings had been made on the thirteenth day the samples were carefully transferred to Gooch crucibles, and extracted with ether in a Wiley extractor.<sup>*a*</sup> The crucibles were then dried at  $100^{\circ}$  C., and the losses in weight determined, which are given in column 5. The nitroglycerin in each sample of ether extract was then determined by the nitrometer after the ether had been evaporated (see p. 35). The results shown under "loss of weight by desiccation" (column 4) indicate the pronounced influence which temperature has on the determination of moisture. In the case of sample 2 most of the moisture was probably lost within the first 24 hours, the further

a For the method used in the extraction see p. 30.

loss being entirely due to the evaporation of nitroglycerin. In the case of the sample 3 the weight first taken, at the end of three days, showed a loss of only 0.60 per cent. As previous experiments had shown that this amount of moisture can be removed from 60 per cent dynamite by about two hours' desiccation, it is probable that the loss noted during the first three days resulted during the first two hours' desiccation, before the sample became frozen. Practically no further loss occurred in this sample up to 10 days, and the loss which occurred between the tenth and thirteenth day was due to the fact that the sample had thawed. As the temperature in the laboratory frequently reaches 35° C. or more during the summer, it is evident that abnormally high results sometimes obtained during

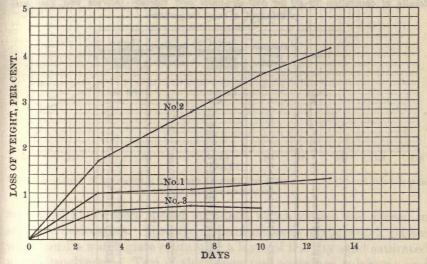


FIGURE 1.—Influence of temperature on determination of moisture in 60 per cent dynamite by desiccation over sulphuric acid. Temperature (mean): No. 1, 21° C.; No. 2, 37° C.; No. 3, -9° C.

warm days of summer may be in error to a considerable extent, being only in part due to loss of moisture and in part to volatilization of nitroglycerin. Since incorrect results are obtained when moisture is determined at a low temperature, no determinations of moisture should be made at a temperature sufficiently low to cause the sample to freeze. In order that perfectly uniform results may be obtained with samples of dynamite, the temperature of the room in which the desiccation is carried out should be practically constant at 20° C. This is a normal working temperature, and when moisture determinations are made at temperatures materially above or below it, allowance should be made for the influence of the abnormal temperature. The results given in the table on p. 22 are shown in the form of curves in figure 1. The curve for sample 3 represents the results of the first 10 days' exposure, during which period the sample remained frozen.

In the determination of moisture by the bureau's explosives laboratory, sulphuric acid has been accepted as the standard desiccating agent. As many chemists prefer to use calcium chloride, the following experiment is of interest, as showing the difference in efficiency of these two desiccating agents. Six 2-gram samples of 60 per cent dynamite were weighed from a large, well-mixed sample. Three of these samples were desiccated over calcium chloride and three over sulphuric acid. An individual 6-inch Scheibler desiccator was used for each sample. Weighings made at intervals showed the loss of moisture as follows:

Results of desiccation of 60 per cent dynamite over calcium chloride and over sulphuric acid, at room temperature.

Time.	Designa- tion of sample.	Loss of weight over calcium chloride.	Designa- tion of sample.	Loss of weight over sulphuric acid.
Days. 1 1 2 3 3 5 5 6 6 10 10 13 13 13 16 16 16 16 16 16 19 20 34 55 50 75 11 13 13 13 13 13 16 16 16 19 20 34 50 50 75 10 10 10 10 10 10 10 10 10 10	A A A A B A B E A B E A B E A B E A B E E E E	$\begin{array}{c} Per \ cent.\\ 0.50\\59\\62\\66\\67\\77\\77\\80\\84\\84\\84\\84\\84\\87\\93\\95\\00\\00\\00\\07\\10\\15\\16\\16\\13\\25\\25\\25\\22\\22\\22\\22\\82\\67\\77\\6.85\\ \end{array}$	C C C D C D F C D F C D F C D F C D F F F F	$\begin{array}{c} Per \ cent. \\ 0. 64 \\ .73 \\ .79 \\ .84 \\ .96 \\ .97 \\ .84 \\ .96 \\ .97 \\ 1. 02 \\ 1. 01 \\ 1. 01 \\ 1. 01 \\ 1. 01 \\ 1. 01 \\ 1. 02 \\ 1. 05 \\ 1. 10 \\ 1. 11 \\ 1. 17 \\ 1. 20 \\ 1. 23 \\ 1. 36 \\ 1. 33 \\ 1. 36 \\ 1. 33 \\ 1. 36 \\ 1. 33 \\ 1. 46 \\ 1. 48 \\ 1. 53 \\ 1. 60 \\ 2. 01 \\ 2. 55 \\ 3. 35 \\ 4. 55 \\ 5. 55 \\ 9. 20 \end{array}$

These results, plotted in the form of curves for the two samples E and F, upon which desiccation was continued the longest, are shown in figure 2.

The fact that nitroglycerin is more or less volatile even at ordinary temperatures is recognized by most explosives chemists, and in some laboratories an endeavor is made to avoid loss of nitroglycerin during desiccation by keeping the atmosphere within the desiccator saturated with nitroglycerin vapors. This is done by placing in the desiccator, together with the sample of dynamite on

which moisture is to be determined, a quantity of nitroglycerin on a watch glass, it being assumed that the evaporation of this nitroglycerin will saturate the atmosphere in the desiccator and minimize the loss of nitroglycerin from the sample of dynamite.

To test the value of such method the following experiments were made: Four samples (2 grams each) of the same 60 per cent dyna-

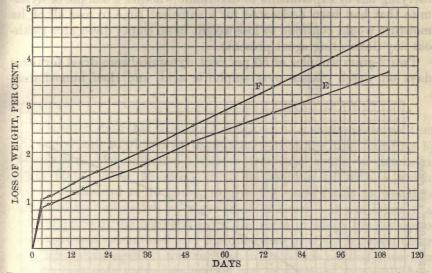


FIGURE 2.—Results of desiccation of 60 per cent dynamite over calcium chloride (E) and over sulphuric acid (F) at room temperature.

mite used above were spread on 3-inch watch glasses and placed in separate desiccators. Directly underneath each of the watch glasses was placed a watch glass containing a layer of fine dry sand saturated with nitroglycerin. Two of the desiccators contained sulphuric acid and two calcium chloride. Weighings of the dynamite samples at intervals showed losses of weight as follows:

Results of	desiccation of 60 per cent	dynamite over	calcium chloride and	over sulphuric
	acid in an atmosphere	e saturated with	nitroglycerin vapors.	was kant no

Designa- tion of sample.	Desiccation over cal- cium chloride.		Designa-	Desiccation over sul- phuric acid.	
	Time.	Loss of weight.	tion of sample.	Time.	Loss of weight.
A B A B A B A B A B A B	Days. 3 6 10 10 13 13 19 19	Per cent. 0.77 .80 .93 .97 1.02 1.00 1.15 1.15 1.17 1.25 1.35	C D C D C D C D C D C D C D C D C D C D	Days. 3 6 6 10 10 13 13 13 19 19	Per cent. 0.92 1.10 1.12 1.13 1.15 1.20 1.25 1.31 1.40

Comparing these results with those of the table on page 24, it will be noted that the placing of an additional amount of nitroglycerin in the desiccator with the sample of dynamite has practically no effect on the amount of nitroglycerin lost from the sample.

The fact that nitroglycerin volatilizes in the desiccator in the presence of either sulphuric acid or calcium chloride suggested the carrying out of experiments to determine whether a sample of dynamite that had been desiccated for a sufficient time to lose all of its moisture would continue to lose weight in an empty desiccator (without any desiccating agent present).

Two 2-gram samples of 60 per cent dynamite were dried for three days on watch glasses over sulphuric acid, and then immediately

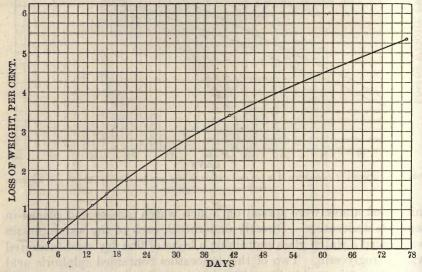


FIGURE 3.—Result of exposure of dry 60 per cent dynamite in a desiccator at 33° to 35° C. without desic cating agent.

placed in clean desiccators without any drying agent. One of these was kept at room temperature  $(17^{\circ} \text{ to } 22^{\circ} \text{ C.})$ , the other in a constanttemperature incubator oven at a temperature of  $33^{\circ}$  to  $35^{\circ}$  C. Weighings made at intervals showed a continued steady loss from the sample at  $33^{\circ}$  to  $35^{\circ}$ , whereas the sample exposed to room temperature gained in weight at first, then steadily lost until at the end of about 40 days it had attained its original weight. In the table below the percentage of loss or gain in weight recorded represents the variation from the dry weight of the samples after having been desiccated three days.

	Change in weight.			
Time in desiccator.	Sample A	Sample <i>B</i> (33°-35° C.).		
Net (Day	Gain.	Loss.	Loss.	
Days. 4 7 10	Per cent. 0.36 .35 .30	Per cent.	Per cent. 0.13 .46 .80	
10 13 16 20 41	.25 .20 .20	0, 05	1.10 1.40 1.75 3.40	
77 202		.67 2.63	5.35 9.33	

Change in weight of dried samples of 60 per cent dynamite in desiccators containing no desiccating agent.

It is often desirable to make a weighing at a shorter interval than 72 hours, and to obtain an approximation of the true moisture by calculation. An extended series of tests was made to determine what factor could be safely used, in conjunction with a weight taken at the end of 24 hours, to give the same result as would be obtained by desiccation for a period of 72 hours. It was found that the influence of the temperature of the room in which the desiccator was kept was so marked, and the difference in effect between different desiccating agents,<sup>a</sup> was such as to make this method uncertain. At the best only an approximation can be obtained, but when time is more important than accuracy a rough approximation to the true moisture content of ordinary dynamite can be obtained by considering the loss in weight over sulphuric acid in 24 hours to be 90 per cent of the total moisture. In other words, the loss of weight in 24 hours' desiccation multiplied by the factor 1.11 will be an approximation to the true moisture content. When large amounts of moisture are present, as in certain types of coal-mining explosives containing water added as a constituent of the explosive, it is not advisable to attempt the use of such a factor. In such cases the loss of weight on desiccating three days is considered as the total moisture.

#### IN VACUUM DESICCATORS.

The evaporation of water is much more rapid at reduced pressure than under atmospheric pressure, and therefore the determination of moisture may be made in a shorter time with the use of a vacuum than when atmospheric pressure prevails within the desiccator. If nitroglycerin were perfectly nonvolatile, desiccation in a vacuum would probably be sufficiently reliable for use as a standard method. The following table shows the results obtained when samples of the same dynamite were exposed in desiccators of similar size and shape that contained the same desiccating agent, in one case a vacuum being used and in the other case the air within the desiccator being at the pressure of the air in the room.

Results of desiccating tests with and without vacuum in the desiccator.

Time dried.	Sample in ordinary desiccator.	Sample in vacuum desiccator.
Loss of moisture in 24 hours	Per cent. 5.34 5.49 5.68	Per cent. 5.42 5.63 5.80

With the ordinary type of desiccator, containing acid in the bottom, moisture is removed from the sample much more rapidly with a vacuum than without, other conditions being equal. For example, in a 4-inch desiccator, with 7 square inches of acid surface on which the pressure was that of the atmosphere, the loss of moisture from a powder sample containing about 11 per cent of water was only 54 per cent of the total in 6 hours, 83 per cent in 12 hours, and 94 per cent in 24 hours. In a slightly larger desiccator of the same type, with 12 square inches of acid surface, above which there was a vacuum, the loss in 6 hours was 91 per cent, in 12 hours 95 per cent, and in 24 hours 96.5 per cent. In both samples a practically constant value was obtained in 3 days.

In the case of the Hempel desiccator, containing acid above the explosive sample, the rate of loss of moisture is nearly the same with or without vacuum.

In general it may be stated that any type of vacuum desiccator will remove in 12 hours practically all the moisture from dynamites and even from permissible explosives containing as much as 10 to 12 per cent of water, the result thus obtained being about the same as that given by 3 days' desiccation without vacuum.

Vacuum desiccation for a longer time than 12 hours will cause a further slight loss, which is probably for the most part due to volatilization of nitroglycerin.

#### IN A DRY-AIR CURRENT.

When a current of air previously dried by being passed through a calcium chloride tube, or through sulphuric acid, is passed through a mass of dynamite in a suitable sample tube, the dynamite gives up its moisture to the dry air. Drying may be very quickly effected in this manner, because of the fact that the dry air comes into intimate contact with all portions of the explosive, but the method has the

serious defect of being inaccurate, owing to the volatility of nitroglycerin.

In desiccation by means of dry air, a drying tube of the form shown in figure 4 is usually employed. Sometimes several of these tubes are connected together in a train. The dry air is always introduced at the bottom, so that it may rise through the explosive, and a weighed sample of about 15 grams is generally taken for the determination.

Several tests were made to determine the accuracy of this method of drying samples of dynamite. A current of air dried by passing through sulphuric acid was passed through a sample of dynamite which had been found, by desiccation for three days over sulphuric acid, to contain 5.68 per cent of moisture. Weighings at intervals showed loss of weight as follows.

Loss of weight of dynamite in a current of dry air.

Time dried.	Loss of weight.
Hours. 2 6 12 24 48 60 72	Per cent. 1.47 4.29 5.20 5.50 5.70 5.80 5.80 5.86

The table shows that at the end of 48 hours there had been a loss in weight approximately corresponding to the percentage of moisture found in the explosive by the standard method. The constant loss after that point represents volatilization of nitroglycerin, although it is of course to be noted that the loss of nitroglycerin was continuous, nitroglycerin being removed from the time the air first began to pass through the sample. How inaccurate this method is may be readily understood when one remembers that nitroglycerin can be completely volatilized by bubbling dry air through it for a sufficient length of time, and that accordingly any sample of dynamite would probably reach an ultimate value in which the loss in weight would correspond to the amount of moisture plus the amount of nitroglycerin present in the sample.

SUMMARY.

The most satisfactory method for the determination of moisture consists in using a 3-inch watch glass containing an evenly distributed 2-gram sample, the watch glass and sample being placed in a desiccator containing sulphuric acid, and being weighed at the expiration of 72 hours. Care should be taken that the temperature does not vary widely from a mean of 20° C. An approximation of the true moisture content of the sample of explosive may be obtained by desiccating in the manner just described for a period of 24 hours, and multiplying the loss in weight thus found by the factor 1.111, or the loss in a vacuum desiccator for 24 hours may be taken without further calculation as an approximation to the true moisture content as determined by standard methods.

#### EXTRACTION WITH ETHER.

Extraction with ether removes from dynamite not only nitroglycerin, but also any resins or sulphur that may be present. Aside




FIGURE 4.-Drying tube.

from resin intentionally admixed there is always some resin present in the wood pulp. In addition to these constituents, in dynamite small amounts of oil are sometimes found, having been introduced from mixing machines or packing machines. When flour, corn meal, or other grain or cereal products are present as constituents of explosives a small amount of oil from such materials is also found in the ether extract. Nitrotoluenes, paraffin, vaseline, etc., are not normal constituents of ordinary dynamite,

and the determination of these substances is discussed under the type of explosive in which they occur as characteristic components, but it is to be noted that were any of these materials present in dynamite they would be found in the ether extract.

#### REFLUX-CONDENSER METHOD.

A sample of from 6 to 10 grams of the explosive is weighed in either a porcelain Gooch crucible with asbestos mat or a porous alundum <sup>a</sup> crucible of about 25 c. c. capacity. When a Gooch crucible is used the mat should be light, but should be perfectly coherent. Such a mat is prepared in the bureau's explosives laboratory as follows: Five grams of short-fiber asbestos, in the form of short shreds, free from hard lumps, is added to 1 liter of water. When used the mixture is well shaken and about 10 c. c., an amount sufficient to fill the crucible to about two-thirds of its depth, is poured into the crucible. Suction is applied, and a smooth and perfect mat is almost invariably produced. The crucible and mat are then carefully dried for some hours at 100°, weighed, and placed in a desiccator. For extracting with ether, the form of apparatus found most satisfactory is the

Wiley extractor, as shown in Plate II, A. The crucible is supported on a small hanger made by twisting No. 18 copper wire into suitable shape.

In performing an extraction the crucible, with its weighed sample of explosive, is placed in the hanger, and about 35 c. c. of U. S. P. ether (96 per cent) is poured in several portions through the sample into the glass extraction tube. Water is continuously circulated through the cooling coils of the condenser. The ether is boiled by means of an electric heater or a vessel of hot water in which the lower part of the tube is immersed. The ether vapor condenses on the surface of the metal condenser, the condensed ether dropping into the crucible and percolating through the sample of explosive. The temperature is regulated so that the sample will be kept covered with ether without any overflow.

When a vessel of hot water is used for heating the tube, the ether partly drains out of the crucible during a change of water, but is at once replaced by a fresh supply. This intermittent action probably accomplishes a more efficient extraction than is obtained by keeping the sample continuously covered with ether. The extraction with ether is continued for about three-fourths of an hour for most explosives. This period is usually somewhat longer than is necessary to remove all of the nitroglycerin, but it is desirable to carry on the extraction long enough to insure the complete removal of material soluble in ether, so as to avoid testing for completeness of extraction. If for any reason a shorter time for extraction is desirable, the extraction is continued for the time desired, after which a small additional amount of ether is put into the apparatus, and the ether passing through the crucible is evaporated in a watch glass and an examination made for residue. If residue is found, complete extraction has obviously not been accomplished.

The crucible containing the portion of the explosive insoluble in ether is placed in a drying oven heated to about 100° C. This should be done promptly, since the evaporation of the ether with which the contents of the crucible are saturated lowers the temperature of the crucible sufficiently to cause the precipitation of considerable moisture upon the crucible and its contents, and such a precipitation is undesirable as it necessitates longer drying. Although no loss or inaccuracy in analysis is liable to result from the constituents of the explosives becoming wet at this stage, yet for uniform results in drying it is usually best to transfer the crucible directly from the Wiley extractor to the drying oven. To avoid filling the drying oven with ether vapors, it is convenient to have a suction flask and carbon tube near the Wiley extractor, and as soon as the ether extraction is completed the crucible, still very wet with ether, may be placed in the carbon tube and sucked dry, after which it is placed in the drying oven.

If the qualitative examination has indicated the presence of ammonium nitrate, the drying of the material insoluble in ether should be carried out at 70° C. instead of 100° C., because at 100° an appreciable loss of ammonium nitrate results whereas at 70° the loss is slight.

The periods of drying generally adopted are five hours at 95° to 100°, and overnight or 18 to 24 hours at 70° C. Even at the higher temperature no error results by drying overnight unless ammonium salts or other volatile ingredients are present. A shorter time than five hours is probably sufficient in most cases, but the five-hour period has been adopted to cover all cases and obviates any necessity of an additional check weighing.

The loss of weight represents all ether-soluble material plus the moisture originally present in the sample.

The ether extract is transferred from the glass extraction tube to an evaporating dish of low pattern or to a small beaker previously weighed. The extraction tube is then washed out with a small quantity of pure ether, which is added to the ether extract in the evaporating dish. The contents of the evaporating dish are allowed to evaporate spontaneously; a number of hours are usually allowed for the evaporation, the best results being obtained when the period is overnight. After the ether has evaporated, the residue is thoroughly dried by leaving the dish for a few hours in a vacuum desiccator. The weight is then noted; it is usually a little less than the total loss on ether extraction minus the moisture as determined by desiccation. The difference is due to volatilization of the nitroglycerin during the evaporation of the ether, and is considered later.


A more nearly correct value for the weight of material removed by ether is obtained by deducting the amount of moisture determined by desiccation from the total loss of weight found by extraction, the direct weight of the ether extract after the evaporation of ether being used only as a check. In all cases ether extraction should be made in duplicate, one sample of the weighed extract being used for the determination of the nitroglycerin with the nitrometer, and the other sample being used in determining the other constituents present.

#### SUCTION METHOD.


In the laboratories of some dynamite works extraction with ether is made without any form of continuous-extraction apparatus; the sample in the Gooch crucible is merely washed several times by pouring ether through it, applying suction after each addition of ether. This method involves the use of greater quantities of ether,

BUREAU OF MINES


BULLETIN 51 PLATE II



A. APPARATUS FOR ETHER EXTRACTION. WILEY EXTRACTOR.



B. GRAVIMETRIC BALANCE.



and the objection has been made that the reduction of temperature resulting from the evaporation of ether causes a deposition of moisture from the air current drawn through the sample, this moisture dissolving out small amounts of the water-soluble nitrates that pass through with the next addition of ether.

To test the merits of this method in comparison with the usual extraction method, ether extractions were made on a large number of samples of 45 per cent dynamite, using both the reflux-condenser method and the suction method. In the latter method about 100 c. c. of ether in six portions was passed through each sample, each portion of ether being allowed to stand in the crucible for one minute before suction was applied. The suction was continued for periods of one-half minute to two minutes in order that different amounts of air might be drawn through the samples. The samples were then dried and weighed as usual.

In general, extraction in the Wiley apparatus gave slightly lower results than the suction method, although in most cases the difference between duplicate samples extracted by the same method was as great as the variation between the two methods. This fact is explained by the lack of homogeneity of the dynamite. For example, a few unusually large particles of wood pulp or nitrate in one sample may cause a greater variation in the percentage of ether extract than the variation actually due to the method of extraction employed.

## COMPARATIVE EXTRACTIONS WITH ANHYDROUS AND U. S. P. (96 PER CENT) ETHER.

To ascertain the effect of the purity of the ether used for extractions, determinations of ether extracts were made on several types of explosives, and on various carbonaceous absorbents used in dynamites. Duplicate determinations were made using both anhydrous ether (distilled over sodium) and U. S. P. (96 per cent) ether.

Results of extractions are shown in the following table, the values given being the percentage of loss of weight noted on weighing the insoluble portion after drying five hours at 95° to 100°. The loss of weight in each case therefore includes any moisture originally present.

67709°-Bull. 51-13-3

it carrent invers through the sample, this moisture	Kind of ether.		
Kind of sample.	U.S.P. (96 per cent).	Anhydrous.	
Dynamite (A)         Dynamite (B)           Dynamite (C)         Dynamite (C)           Corn meal.         Wheat flour.           Wheat flour.         Wheat flour.           Wood pulp, dry (1)         Wood pulp, dry (2)           Wood pulp dry (3)         Wood pulp (4)           Wood pulp (5)         Wood pulp (6)           Wood pulp (7)         Wood pulp (7)           Wood pulp (9)         Wood pulp (10)           Wood pulp (10)         Wood pulp (11)           Wood pulp (13)         Wood pulp (13)	$\begin{array}{c} 14.81\\ 13.18\\ 14.91\\ 1.81\\ 2.71\\ 2.59\\ 2.31\\ 8.84\\ 5.44\\ 5.98\\ 12.24\\ 13.30\\ 5.65\\ 6.23\\ 5.01\end{array}$	$\begin{array}{c} Per \ cent. \\ 25. 60 \\ 32. 51 \\ 40. 74 \\ 14. 92 \\ 13. 12 \\ 14. 78 \\ 1. 71 \\ 2. 18 \\ 8. 02 \\ 4. 73 \\ 5. 48 \\ 11. 99 \\ 12. 75 \\ 5. 25 \\ 4. 88 \\ 7. 40 \\ 7. 86 \end{array}$	

Loss of weight of explosives and of carbonaceous absorbents by ether extraction.

From the table it is apparent that U. S. P. ether extracts a larger percentage of material from the commonly used carbonaceous absorbents than does anhydrous ether, which is practically free from alcohol. It is probably because of the alcohol present, in amounts up to about 4 per cent, that U. S. P. ether shows the greater extractive power.

## EFFECT OF MOISTURE IN DYNAMITE ON EXTRACTION WITH ETHER.

Numerous authorities prescribe that the ether extraction shall be made on a sample previously dried to constant weight in a desiccator.<sup>a</sup> Presumably this specification is aimed to prevent watersoluble constituents from being carried through in the ether extract Such an error is naturally greater as the amount of moisture present in the dynamite is greater. Accordingly experiments were made or mining explosives similar to ordinary dynamite, to which water had been added as an additional constituent for the purpose of reducing the temperature of explosion. Two explosives containing 10.70 and 5.70 per cent of moisture, respectively, were extracted with ether in the usual manner, (1) in the original condition, and (2) after having been dried in vacuum desiccators over sulphuric acid for 24 hours The amounts of materials soluble in ether extracted are shown in the following table.

<sup>&</sup>lt;sup>a</sup> Guttman, O., Schless-und Sprengmittel, 1910, p. 162; Kedesdy, E., Sprengstoffe, 1909, p. 247; Escales, R. Die Explosivstoffe, vol. 3, 1908, p. 204.

Results of ether extraction of two explosives in different conditions.

1	2	3	4	5
Sample.	Condition.	Moisture.	Extract.	Difference.
A B	$\left\{\begin{array}{c}1\\2\\1\\2\end{array}\right.$	Per cent. 10.70 .44 5.70 .45	Per cent. 26.52 25.93 25.79 25.43	Per cent. 0.59 .36

· Calculated to explosive in original condition.

The amount of moisture present in the dried samples was found by desiccating portions of each sample for a further period of three days in ordinary sulphuric-acid desiccators.

The values in column 4 represent the total loss on extraction less the moisture content of the sample, all results being expressed as a percentage of the amount of original undried explosive.

Assuming that the extracts from the samples in their original condition (condition 1) are larger than those from the dried samples (condition 2) because of loss of water-soluble nitrate in the moisture taken up by the ether, it is apparent that in the case of ordinary dynamite containing only one or two per cent moisture any loss from this source is negligible.

## DETERMINATION OF NITROGLYCERIN.

The nitrogen of organic or inorganic nitrates or nitrites is readily evolved as nitric oxide (NO) by reaction with sulphuric acid and mercury in the nitrometer. A determination of such nitrogen in the extract therefore serves as a means of calculating the amount of nitroglycerin present. The form of nitrometer found by the authors to be most satisfactory for explosives work is the modified Lunge nitrometer, as illustrated in Plate III.

## THE NITROMETER.

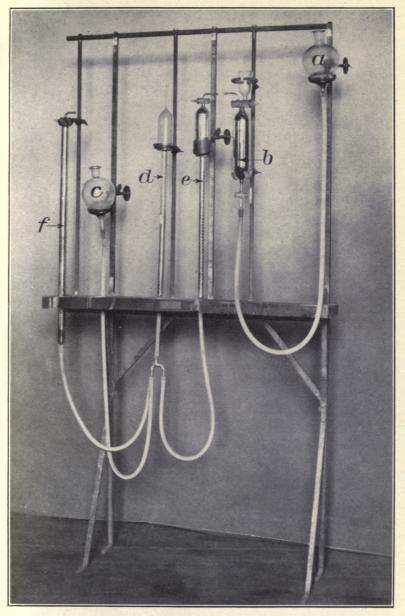
This instrument a consists of six glass parts as follows: A globeshaped reservoir (a); a generating bulb (b) of about 300 c. c. capacity, the generating bulb having stopcocks at both top and bottom to permit a violent agitation, and having a cup above which communicates with the bulb through the upper stopcock; a second globeshaped reservoir (c), to which, by means of a glass multiple connecting tube and rubber tubing, are joined a compensating burette (d), a reading burette (e), and an additional measuring burette(f). The reading and compensating burettes are of the same shape and size, and

• The description has been taken in a large part from a paper by J. R. Pitman on The analysis of nitric and mixed acids by du Pont's modification of the Lunge nitrometer, Jour. Soc. Chem. Ind., vol. 19, 1900, p. 983; see also Lunge, G., Du Pont's nitrometer, Jour. Soc. Chem. Ind., vol. 20, 1901, p. 100. are blown out into bulbs at the top. The compensating burette is not graduated. Above the bulb it has a small vertical open tube, which is sealed when the instrument is standardized. The reading burette is calibrated so that percentages of nitrogen may be read therefrom, and is marked to read from 10 to 14 per cent, being graduated to one-hundredths of 1 per cent. Between 171.8 and 240.4 c. c. of gas must be generated to obtain a reading; that is, the 10 per cent mark represents the volume of 171.8 c. c. of NO at 20° and 760 mm. pressure, containing 0.1 gram of nitrogen; the 14 per cent mark is equal to 240 c. c. NO under the same conditions, representing 0.14 gram nitrogen.


The compensating burette is supported by a ring; the generating bulb is supported just above each stopcock by forked holders, curved so as to retain the bulb in place. In order to remove the generating bulb it needs only to be raised slightly and brought forward, the manipulation of a screw, as with an ordinary clamp, being thus avoided. The two reservoirs and the reading burette are supported by ring clamps, these clamps having milled rollers at the shank; they are moved up and down vertical racks by means of hand screws, the rollers being so arranged in conjunction with the vertical racks that the weight of the part presses them down and acts as a brake, thus preventing their moving when not being manipulated.

Having arranged the apparatus and filled the compensating, reading, and generating tubes as well as their connections with mercury, the next step is to standardize the instrument. Twenty to thirty cubic centimeters of sulphuric acid is run into the generating bulb through the cup at the top, and at the same time about 210 c. c. of air is let in; the cocks are then closed and the bulb is well shaken; this shaking thoroughly desiccates the air, which is then run into the compensating burette until the murcury is about on a level with the 12.50 per cent mark on the reading burette, the two burettes being held at the same height. The compensating burette is then sealed off at the top. A further quantity of air is desiccated in the same manner and run over into the reading burette until the height of mercury in the reading burette stands at about the 12.50 per cent mark. The cocks are then closed, and a small piece of glass tubing, filled with sulphuric acid (not water), and bent in the form of a U, is attached to the outlet of the reading burette. When the mercury columns are about balanced and the inclosed air has been cooled to room temperature, the cock is again carefully opened, and when the sulphuric acid balances in the U tube, and the mercury columns in both burettes are therefore at the same level, the air in each tube is subject to the same conditions, namely, atmospheric temperature and pressure. A reading is now made from the burette,

BULLETIN 51 PLATE III



NITROMETER.



and the barometric pressure and temperature are carefully noted. Using the well-known formula

 $\mathbf{v} = \frac{\nabla' \mathbf{P}'(273+t)(1-.00018t')}{\mathbf{P}(273+t')(1-.00018t)}$ 

the volume this inclosed air would occupy at a pressure (P) of 29.92 inches of mercury (760 mm.) and at a temperature (t) of 20° C. is determined. The cock is again closed and the reservoir and reading burette carefully adjusted so as to bring the air in the reading burette to the calculated volume and the mercury in the compensating burette to the same level as the mercury in the reading burette. A strip of paper is now pasted on the compensating burette at the level of the mercury, and the standardization is then complete.

There is, however, another and shorter method of standardization than the one described above. It is well known that the quality of the sulphuric acid used in the nitrometer will materially affect the results. To ascertain whether sulphuric acid is suitable for use in making nitrogen determinations in the nitrometer a determination is made on chemically pure dry potassium nitrate and the reading obtained in the nitrometer is compared with the theoretical percentage of nitrogen in potassium nitrate. In applying this procedure to the standardization of the nitrometer the compensating burette is filled with desiccated air, as described above, and 1 gram of potassium nitrate, dissolved in 2 to 4 c. c. of water, is introduced into the generating bulb, the cup is washed with 20 c. c. of 95 to 96 per cent sulphuric acid in three or four portions, and each portion is run separately into the bulb. The gas, when generated, is run over into the reading burette. and the mercury columns in both burettes are leveled, so that the mercury in the reading burette is also at 13.87, the theoretical percentage of nitrogen in potassium nitrate. A strip of paper is pasted on the compensating burette at the level of the mercury, and the standardization is then accomplished.

This method of standardizing offers many advantages over that first described, among which may be mentioned that no readings of temperature or pressure are necessary. Probably the greatest advantage is that if the acid used in standardizing should contain impurities, which might otherwise affect the result, the error is entirely compensated and corrected in subsequent work; that is to say, the instrument having been so standardized that the reading gives the theoretical percentage of nitrogen in potassium nitrate, the results will be accurate when testing other substances so long as the same quantity of sulphuric acid from the same lot is used.

It must, of course, be understood that once having standardized the instrument with a certain lot of acid no different lot of acid can be used without restandardizing. In order to avoid slight differences in results due to variations in the acid, it is advisable to reserve a sufficiently large uniform stock of acid, for example, a carboy full, for nitrometer use.

The additional measuring burette, with which this type of nitrometer is provided, known as the "universal tube" (f, Pl. III), is simply a straight burette, marked to read from 0 to 100 in percentages and graduated to one-tenth of 1 per cent. The tube is of such a size that 0.30 gram of NO (or  $\frac{1}{100}$  gram-molecule of NO) under standard conditions of temperature and pressure (20° and 760 mm.) fills it to the 100 mark.

If it is desired to read the percentage of nitrogen direct, 0.14 gram of substance is weighed out; if the percentage of  $NO_2$  is desired, 0.46 gram of substance is weighed out. Consequently, if 1.01 grams of potassium nitrate, 0.63 gram of nitric acid, or 0.85 gram of sodium nitrate are used, the results can be read directly as percentages of the original substance.

This method is convenient when it is not certain that the reading will fall within the limits of the graduations in the ordinary measuring burette.

The "universal tube" is found particularly advantageous when, for example, the amount of nitroglycerin in a sample is so small that the volume of gas generated is insufficient to fill the large reading burette to its graduated portion. The volume of gas generated from any amount of nitroglycerin up to about 0.75 gram may be read in the "universal tube." Readings in this measuring tube can be as accurately made as in the regular reading burette.

PROCEDURE.

To determine the amount of nitroglycerin in the ether extract of a dynamite, the sample from which the ether has been evaporated is dissolved in 5 to 10 c. c. of sulphuric acid (specific gravity, 1.84) and transferred to the generating bulb of the nitrometer, the beaker and the cup of the nitrometer being rinsed with several further additions of acid until 20 to 25 c. c. has been used. If the quantity of nitroglycerin present is too great, the sample dissolved in sulphuric acid is transferred to a burette and an aliquot part run into the nitrometer cup and washed into the generator with about 20 to 25 c. c. of sulphuric acid. The maximum amount of pure nitroglycerin used should be not greater than 0.75 gram in order that the gas generated will not exceed the volume of the reading burette.

The generator is then shaken gently until the generation of gas has forced out all but about 60 to 75 c. c. of the mercury, the reservoir being lowered if necessary in order to reduce the amount of mercury to this extent. The cock at the bottom of the generator is then closed and the generator shaken violently for about two to

three minutes. After allowing all bubbles to separate from the reaction mixture, the gas is transferred to the reading burette, the surface of the mercury in the burette is brought to the same level as that in the compensating burette when the dry air in the compensating burette occupies the standard volume indicated by the strip of paper attached in calibrating.

The gas is allowed to stand for a few minutes to obtain an equilibrium of temperature, the levels being readjusted if necessary, and the reading is noted. This reading divided by 18.50 equals the weight of nitroglycerin in the sample used for the determination.

A more or less serious error to be considered in the determination of nitroglycerin is that introduced by losses due to volatilization of the nitroglycerin during the evaporation of the ether. To determine the effect of the rapidity of evaporation on the amount of nitroglycerin lost, weighed samples (0.6 to 0.7 gram) of nitroglycerin were placed in 100 c. c. beakers, treated with 50 c. c. of ether, the ether evaporated at different rates, and the samples dried in vacuum desiccators to remove the moisture taken up during the evaporation of the ether. Nitrogen was then determined by means of the nitrometer, the weight of nitroglycerin being calculated from the nitrometer reading. The results obtained are tabulated below:

Loss of nitroglycerin on evaporating ether extra
--

1	2	8	aluta a	tal <sup>5</sup> miki	6	a .a. tedi 7betelemo
Sample.	Original weight of sample.	Weight of residue after evap- oration of ether.	Nitrometer reading.	Weight of nitroglycerin found by nitrometer.ª	Loss of nitro- glycerin (2-5).	Method of evaporation.
1	Gram. 0.6469	Gram. 0.6458	Per cent. 11.73	Gram . 0. 6389	Gram. 0.0080	At room temperature over-
2 3 4.	.6328 .6212 .6643	.6318 .6140 .6375	11.53 11.17	.6280 .6084	.0048 .0128 b.0268	night. Do. Gentle boiling. Do.
5	.6199 .6666	.6167 .6660	11.31 11.96	.6160 .6514	.0039 .0152	Do. Current of compressed air
7	.6773	.6710	12.10	. 6590	.0183	blown over beaker. Do.

[Determinations by J. H. Hunter.]

"Weight of nitroglycerin=nitrometer reading+18.50.

b Loss of weight.

No attempt was made to obtain constant weight after evaporation of the ether, the samples being left in vacuum desiccators only long enough to remove most of the water; hence the weights in column 3 are greater than the weights of nitroglycerin calculated from the nitrogen found (column 5).

The figures in column 6 represent the differences between the weights in columns 2 and 5.

It was noted that rapid removal of the ether, either by means of gentle heating or by means of an air current, caused a greater loss of nitroglycerin than did slow spontaneous evaporation at room temperature, the only exception being in the case of sample 5, with which the loss of nitroglycerin was only 0.0039 gram, the ether being volatilized by gentle boiling. The large loss noted with sample 4 was probably due to spurting.

Such losses as are shown in the table do not greatly affect the determination of nitroglycerin in a sample of dynamite. Thus, in analyzing a 6-gram sample of dynamite, a loss of 0.01 gram of nitroglycerin would be equivalent to only 0.17 per cent of the original sample. The importance of the error is of course greater as the percentage of nitroglycerin in the sample is less.

Evaporation in the bell-jar evaporator.-An improved method of removing the ether from the ether extract without appreciable loss of nitroglycerin was devised by A. L. Hyde in the bureau's laboratory. The beaker containing the ether solution is placed on a ground-glass plate and covered by a glass bell jar about 6 inches in diameter and 8 inches high, having two tubulures, one at the top and one on the side, each opening being fitted with a perforated stopper and delivery tube. A rapid current of compressed air, dried by passage through concentrated sulphuric acid, in two wash cylinders, is allowed to enter through the glass tube in the top of the bell jar, the lower end of the tube being about one-half inch above the surface of the ether solution in the beaker. The air current is so regulated that a marked "dimple" is made in the surface of the solution, care being taken to prevent any loss by spattering. The possibility of acid being mechanically carried over from the cylinders is avoided by connecting an empty trap between the cylinders and the bell jar. The ether vapors pass out through the glass tube in the side tubulure and may be conducted out of the laboratory through a rubber tube passing to a hood or out of a window.

The low temperature produced by the rapid evaporation of the ether minimizes the volatilization of the nitroglycerin, and the fact that the air is thoroughly dried prevents any deposition of moisture in the beaker, so that it is not necessary to desiccate the residue after the ether has entirely volatilized.

The following preliminary tests show the efficiency of the method: A weighed quantity of nitroglycerin was dissolved in 50 c. c. of ether, the ether evaporated as described, and the residue in the beaker weighed at intervals.

Time of	Weight of sample.						
evapora- tion.	A	В	С	D			
Hours.	Grams.	Grams.	Grams.	Grams.			
0	a 2. 838	a 3. 236	a 2.979	a 2. 620			
23	3.176	3.359	3.189	2.801			
3	2.941	3.286					
00004	2.881	3.262	3.037	2.644			
5	2.863	3.251					
6	2.856	3.245	2.987	2. 623 2. 621			
7	2.851	3.241	2.984	2. 619			
100 9	2.843	3.236	2.978				
11	2.841	3.235	2.977	2.618			
14	2.837	3.234					

Loss of nitroglycerin by evaporation of ether solution in bell-jar evaporator.

• Original weight of nitroglycerin.

U. S. P. ether (96 per cent) was used in tests A and B, and alcoholfree ether (distilled over sodium) in tests C and D. When the 96 per cent ether was used a distinct odor of acetic aldehyde was noticed and the rate of loss of weight was slightly lower, due no doubt to the presence of alcohol in the ether.

It is apparent from the above results that this method offers a convenient and rapid method of removing the ether without appreciable loss of nitroglycerin. Evaporation for about six hours removes the ether sufficiently to permit determination of the nitroglycerin in the nitrometer.

## DETERMINATIONS OF SULPHUR, RESINS, ETC.

The sulphur used in dynamite is the form known as crushed brimstone. It is soluble in about 100 parts of ether at  $23.5^{\circ}$  C.,<sup> $\sigma$ </sup> and unless present in large amount in the sample of explosive being analyzed it will all be removed by the extraction with ether. However, when a considerable amount of sulphur crystallizes out in the ether extract, it is always advisable, after the water extraction, to make a further extraction of the explosive with carbon disulphide, in order to insure the complete removal of the sulphur.

As already mentioned, the analysis of an explosive is carried out in duplicate, one sample of the ether extract being used for the determination of nitroglycerin, the duplicate sample being used for the determination of sulphur, resins, etc. The duplicate sample is treated as follows: The weighed extract is redissolved in a mixture of ether and alcohol previously neutralized with standard alkali. The solution thus obtained is titrated with standard alcoholic potash to determine resins, phenolphthalein being used as an indicator. Determinations of a number of samples of commercial rosin (colophony) gave rather uniform results, 1 c. c. of normal alkali being found equal to 0.34 gram of rosin, which agrees with the value given by Lewkowitsch.<sup>a</sup>

After titration a large excess of alcoholic potash is added and the mixture is heated on the steam bath, preferably overnight, in order to saponify the nitroglycerin. It must be remembered that nitroglycerin so treated saponifies slowly. Hence the reaction must not be hastened by heating to a higher degree than that obtained on a water bath, as an explosion may result. When saponification is complete the residue left upon evaporation is shaken with water and ether and separated in a separatory funnel. Any oily material (vaseline, paraffins, etc.) that can not be saponified is dissolved in the ether and may be weighed after evaporation. The water solution is acidified with hydrochloric acid and treated with bromine to oxidize the sulphur. Any rosin that was originally present will have formed a soap with the alkali; the acid decomposes this soap, and the rosin separates out from the acid liquid, floats on it, and may be readily removed, dried, and weighed, the weight serving as a check on the results of titration. The sulphur is oxidized to sulphuric acid by the bromine and may be determined by precipitation as barium sulphate.

Sulphur may be separated from nitroglycerin by a method depending on the fact that nitroglycerin is soluble in 70 per cent acetic acid, whereas sulphur dissolves only slightly in either glacial or 70 per cent acetic acid. The extent to which sulphur dissolves in acetic acid was determined by experiments with both brimstone and flowers of sulphur, in both cases the material being pulverized so as to pass through an 80-mesh sieve.

One gram of sulphur was digested in 100 c.c. of acetic acid for a definite period of time; the mixture was then washed on to a weighed Gooch crucible, dried for five hours at 70°, and weighed. The loss in weight represented the amount of sulphur dissolved by 100 c. c. of acid. The results were as follows:

Solubility of sulphur in acetic acid.

[Determinations	by J	. н.	Hunter.]
-----------------	------	------	----------

al ode ner been utfot esert	100 c. c. c	of 70 per co acid.	ent acetic	100 c. c. of glacial acetic acid.			
Form of sulphur.	Temper- ature.	Time.	Weight of sulphur dissolved.	Temper- ature.	Time.	Weight of sulphur dissolved.	
Brimstone	$ \begin{array}{c} \circ C. \\ \begin{array}{c} 25 \\ 25 \\ 80 \\ 80 \\ 25 \\ 25 \\ 80 \\ 80 \\ 80 \end{array} \end{array} $	Hours. 1 25 1 1 20 20 1 1	Gram. 0.000 .000 .0226 .0127 .0115 .0090 .0027 .0036	• C. 25 25 80 80	Hours. 1 1 1 1 1	Gram. 0.0338 .0354 .1658 .1464	

a Lewkowitsch, J., Chemical technology and analysis of oils, fats, and waxes, vol. 1, 1909, p. 502.

These determinations show that sulphur (brimstone) can be separated from nitroglycerin by means of acetic acid (70 per cent) at ordinary room temperature without appreciable loss of the sulphur.

## EXTRACTION WITH WATER.

The determination of water-soluble constituents is made on the dried and weighed residues left in the crucibles after extraction with ether. The apparatus used consists of an ordinary heavy-walled side-neck suction flask provided with a rubber stopper, through which passes a carbon filter tube. The crucible is inserted in the top of the filter tube, a tight joint being obtained by means of a short length of thin-walled rubber tubing. As the analysis is made in duplicate, two suction flasks so arranged are connected to a Y tube, and both samples are extracted at once. A Bunsen valve or an empty bottle to serve as a trap should be inserted between the Y tube and the suction pump to guard against any tendency of the water to "suck back."

Cold water is used for the extraction because hot water would partly gelatinize any starch that might be present, and hot water would also remove more soluble organic material from the wood pulp. The water is passed through each sample in small quantities (about 20 c. c.) at a time. The sample is covered with water, allowed to stand a short time, and suction applied until all the water has passed into the flask. This process is repeated until at least 200 c. c. of water has been used. If each portion of water is allowed to stand on the sample for a short time and then thoroughly sucked out, this quantity of water is more than sufficient for complete extraction, but in case of doubt a few drops of the last portions of the filtrate is tested by evaporation on a glass plate.

If starch is present the filtration often proceeds very slowly because of the tendency of the starch to separate at the bottom of the crucible and form an almost impermeable layer on top of the asbestos mat. In such cases the use of stronger suction simply increases the density of this mass and retards rather than aids filtration. When any considerable quantity of starch has been detected in the qualitative examination, it is advisable to make use of porous alundum crucibles for the analysis, since these allow the filtrate to pass through the walls above the dense material at the bottom. With these crucibles it is necessary to use carbon tubes of such diameter that the crucible projects the greater part of its depth into the tube, being held by the rubber about one-fourth inch from its top. If this is not done there is a tendency for the filtrate to leak out of the crucible above the rubber. These porous crucibles have been found decidedly convenient, especially in the case of materials that tend to clog the ordinary Gooch crucible.

The water extraction having been completed, the crucibles, with their contents, are again placed in the drying oven and dried for five hours at about 95 to 100° C. No additional loss results from longer drying at this temperature, and frequently to save time samples are dried overnight. After cooling in a desiccator the crucibles are weighed and the loss of weight noted. This loss of weight represents the total water-soluble material, and, in addition to the watersoluble salts detected in the qualitative examination, includes organic extract from the wood pulp, flour, or other absorbent. When cereal products are present the amount of organic material thus extracted may amount to 2 per cent or more, including sugars, etc., that form constituent parts of the grain. Frequently the antacid used, generally calcium carbonate or magnesium carbonate, is attacked by acid decomposition products from the nitroglycerin, a portion of the carbonate being thereby converted to nitrate or nitrite. In such cases some calcium or magnesium is found in the water extract.

Usually the only water-soluble constituent to be considered in an ordinary dynamite is an alkaline (sodium or potassium) nitrate. When an approximate analysis only is desired it is generally considered sufficient to regard the total loss of weight on extraction as nitrate, but, as shown above, this frequently gives erroneous results.

## DETERMINATION OF ALKALINE NITRATES.

The method best suited for determination of nitrates is the following: An aliquot portion of the water extract is evaporated to dryness on a water bath and the residue gently ignited to burn off the organic matter. After cooling, the sides of the evaporating dish are washed down with a few cubic centimeters of water, about 1 c. c. of nitric acid is added, the evaporation repeated, and the residue heated gently over a burner until just fused, or the residue is dried in an oven at about 120° C. The treatment with nitric acid is necessary for the complete conversion to nitrate of any nitrite resulting from burning off the organic matter. The treatment should be repeated until the weight of the residue is constant.

The weighed residue is calculated as percentage of nitrate in the original explosive. Since this weight necessarily includes any nonvolatile water-soluble impurities originally present in the nitrate, as iron, aluminum, chlorides, sulphates, etc., for an exact analysis it is necessary to ascertain the amount of such impurities by volumetric or gravimetric determinations on fresh aliquot portions of the water extract, or a direct determination of the true nitrate content may be made in the nitrometer as described on the following page.

## DETERMINATION OF ALKALINE NITRATES BY MEANS OF THE NITROMETER.

An aliquot portion of the water extract estimated to contain the proper amount of nitrate for determination in the nitrometer (about 0.6 to 0.8 gram of NaNO<sub>3</sub> or 0.8 to 1.0 gram of KNO<sub>3</sub> for the type of nitrometer previously described, p. 35) is evaporated almost to dryness on a steam bath and transferred, by means of as little water as possible, to the cup of the nitrometer. The amount of water used should not exceed 20 c. c. This solution is drawn into the generator, and 30 to 40 c. c. of sulphuric acid (95 to 96 per cent) is added slowly, in small quantities at first to avoid generating sufficient heat to crack the glass. Because of the dilution of the acid the generation of the gas proceeds much more slowly than in the determination of nitroglycerin, and it is necessary to shake the generator for a total time of about 8 to 10 minutes in order to be certain that the reaction is complete. The volume of gas is measured and the percentage of nitrate is calculated in the same manner as in the case of nitroglycerin. This method is excellent for use as a check or for an exact determination of the actual nitrate content.

Tests made on a 1 per cent solution of pure potassium nitrate by both the gravimetric and volumetric methods described above gave results as follows:

Results of determinations of nitrates in a water solution by the gravimetric and by the volumetric method.

Test	Volume of solution	Weight of KNO <sub>2</sub>	Gravimet- ric method.	Volumetric	e method.
No.	used.	used.	Weight of KNOs found.	Reading of nitrom- eter (N).	Weight of KNOs found.
1	<i>c. c.</i> 100	Grams. 1,0000	Grams. 0, 9994	numour	Grams.
23	100	1.0000		13.92	1.0036
	100 100 100	a 1.0000 a 1.0000 b 1.0000	.9997	13.92	1.0036
4 5 6	100	b 1.0000	1.0004	13.93	1.0043

[Determinations by J. H. Hunter.]

Two one-hundredths gram of sugar was added to the 100 c. c. of nitrate solution.
b Two one-hundredths gram of sodium chloride was added to the 100 c. c. of nitrate solution.

## EXTRACTION WITH ACID.

As already pointed out, the materials most commonly used as antacids are the carbonates of calcium or magnesium or the oxide of zinc. Frequently ground dolomite is used, in which case both calcium and magnesium must be determined. The qualitative examination will have shown, however, what acid-soluble materials are present.

The procedure to be followed in making the acid extraction depends on whether or not starch is present in the explosive. In either case the dried and weighed residue insoluble in water is used for the treatment with acid.

In the absence of starch a simple extraction is made with cold dilute hydrochloric acid (1:10), 100 c. c. being drawn through the sample in the crucible in small successive portions, as described under "Extraction with water" (p. 43). Several portions of water are then drawn through to wash out the acid, and the crucible with the insoluble residue is dried as before for five hours at 95 to 100° C. It is sufficiently accurate to use this "loss-of-weight" figure as the amount of antacid, as the amount of organic material extracted from the wood pulp will be very small, but if greater accuracy is desired a quantitative determination of the dissolved base or bases may be made by the usual gravimetric methods

## DETERMINATION OF CALCIUM.

Calcium is determined as follows: An excess of ammonium hydroxide is added and the solution boiled. Any precipitate of iron or aluminum hydroxides may be filtered off, ignited, and weighed, but the amount of such impurities is usually so small that it may be disregarded and calcium precipitated without previous filtration. Hot ammonium-oxalate solution is added in slight excess to the boiling solution and the boiling is continued for a short time. The precipitate is allowed to settle completely, and then is filtered, dried, and weighed as  $CaC_2O_4$ , or is ignited and weighed as CaO.

## DETERMINATION OF MAGNESIUM.

Magnesium is determined in the filtrate from the calcium determination by concentrating to about 100 c. c., adding an excess of a solution of sodium hydrogen phosphate to the hot solution, then a large excess of ammonium hydroxide, and allowing the phosphate precipitate to separate completely by standing for several hours. The precipitate is filtered in a Gooch crucible, washed, ignited, and weighed as  $Mg_2P_2O_7$ .

## DETERMINATION OF ZINC.

Zinc is precipitated with  $Na_2CO_3$  solution as carbonate, ignited, and weighed as ZnO. If ammonium salts are present the zinc is precipitated with  $H_2S$  as ZnS, the ZnS filtered off, redissolved, and precipitated as carbonate. The determination of zinc is more fully considered in the discussion of ammonia dynamites on page 58.

a 10 49 18

### DETERMINATION OF STARCH.

When starch is present both the starch and the antacid are removed in one operation by boiling with dilute acid, whereby the starch is rendered soluble by conversion to dextrin. In carrying out this process the material in the crucible is moistened with water and completely transferred with a spatula, or by washing with a stream of water from a wash bottle, into a beaker of about 500 c. c. capacity. If a Gooch crucible is used the asbestos is removed with the residue and the clean crucible dried and weighed. From the original weight of the crucible plus the asbestos the weight of the asbestos is ascertained and deducted from the final weight of dried residue remaining after hydrolysis. The volume of water in the beaker is made up to about 250 c. c., and about 3 c. c. hydrochloric acid (specific gravity 1.2) is added, and the mixture is stirred and brought to boiling over a burner. Boiling is continued until the starch is entirely hydrolized. a drop of the acid mixture being tested from time to time on a spot plate with a solution of iodine in potassium iodide until a blue coloration is no longer obtained. Longer boiling will only result in loss of extractive material from the wood pulp.

The boiled material is then at once filtered through a fresh crucible or through the original porous crucible, if such was used, washed several times with water, dried as before, and weighed. If the figures representing the weight include the weight of the asbestos mat from a Gooch crucible, the proper correction for the weight of the asbestos is made as noted above.

The amount of antacid contained in the acid filtrate is ascertained by a gravimetric determination as previously described.

It has already been noted (p. 44) that small amounts of soluble organic material (sugars, dextrin, etc.) from flour or other cereal products and extract from the wood pulp will be found in the water solution. In summarizing the results of analysis it is of course impossible to know what portion of such extracted organic material constituted part of the flour and what portion should properly be added to the wood pulp. Similarly, the organic material dissolved during the acid hydrolysis includes not only such portions of the grain as starch and gluten but soluble portions of the wood pulp.

It is customary in quoting the results of analysis to include all such soluble organic material from both water and acid extractions under the term "starch," and the insoluble residue is designated as "wood pulp and crude fiber." In other words, the weight of insoluble residue dried at 100° is called "wood pulp and crude fiber," whereas the sum of this constituent and of the ingredients determined in the ether, water, and acid solutions, deducted from the weight of original sample, is called "starch." In the case of a dynamite which contains no cereal product, the sum of the determined ingredients deducted from the weight of original sample is taken as the amount of wood pulp present and includes the material extracted from the pulp by the water and acid treatment as well as the insoluble residue found by direct weight.

The actual amounts of wood pulp and of cereal products added in manufacture can not therefore be definitely determined, since portions of each will be found in the ether, the water, and the acid extractions as well as in the insoluble residue.

In order to determine to what extent the wood pulp in a dynamite is affected by the various extractions, etc., necessary in the course of analysis of the dynamite, dried samples of various grades of pulp were submitted to the treatment through which the insoluble wood pulp residue in a sample of dynamite had passed.

Samples of 2 to 3 grams of wood pulp were weighed in Gooch crucibles, dried to constant weight, and extracted successively with ether, water, and cold hydrochloric acid (1:10), and then boiled for 15 minutes with dilute hydrochloric acid (1:100). The latter treatment would be necessary if starch were present with the wood pulp in an explosive. After each operation the sample was dried five hours at 100°, and the loss of weight was determined. The results were as follows:

in the second	Loss of weight (per cent of dry sample.)							
Sample No.	Extraction with ether.	Extraction with cold water.	Extraction with cold HCl(1:10).	Boiling with HCl (1:100)	Percentage of insol- uble residue.			
1 2 3 4	2.66 2.78 2.09 . 1.95	2.57 2.89 2.23 2.84	1. 41 . 42 . 53 1. 03	5. 91 1. 75 3. 93 4. 83	87.45 92.16 91.22 89.35			

Results of analyses of wood pulp.

These experiments show that the final insoluble residue that is weighed as wood pulp may be only about 90 per cent of the amount of dry wood pulp actually present in the dynamite. A part of the loss is determined as rosin in the ether extract, and the portions extracted with water and hot acid are calculated as starch (if starch has been determined). When starch is not present the error in the determination of pulp is much less as the boiling-acid treatment is dispensed with. The analysis can then be made accurate by direct determination of the water-soluble nitrate and of the antacid as described above, and the amount of wood pulp can be found by subtracting the sum of the percentages of moisture, nitroglycerin, alkaline nitrate, and antacid from 100 per cent. This amount will be in excess of the percentage of insoluble residue found, according to the amounts of pulp extracted by the water and acid.

#### EXAMINATION OF INSOLUBLE RESIDUE.

#### DETERMINATION OF WOOD PULP, ETC.

The residue that remains after the ether extraction, the water extraction, and the extraction with dilute acid is usually a mixture of wood pulp, sawdust, or other form of cellulose or lignin. When corn meal, flour, middlings, bran, etc., are present in the dynamite, the residue will contain the nonstarchy portions of these materials, either free or mixed with wood pulp. In general, ordinary dynamite contains wood pulp alone as the absorbent, but low-freezing dynamites and "straight" dynamites containing less than 40 per cent of nitroglycerin often contain considerable quantities of corn meal, wheat middlings, or low-grade flour.

Infusorial earth was formerly much used as an absorbent for nitroglycerin, but in recent years it has seldom been so used in this country, having been almost entirely replaced by an active base or dope.

If the hydrochloric acid has not been thoroughly washed from the insoluble residue, the wood pulp will considerably darken in color during the drying process. From its physical structure, as observed without magnification, or with a small lens, much information may be gained in regard to the probable composition of the insoluble residue, but in all cases the examination is best made under the microscope, with a low-power objective, one of 32-mm. focus being suitable. One of the duplicate samples of insoluble residue is used for microscopic and chemical examination, and one for the determination of ash. A small amount of the sample which is to be used for microscopic and chemical examination is removed from the crucible, placed upon a microscope slide, and moistened with one or two drops of water. By means of a platinum needle the material is then carefully spread out, but no cover glass is used. Wood pulp, the most common constituent in the residue of ordinary dynamite, will be seen as separate fibers or bunches of fibers of very characteristic appearance.

In Plate IV, A and B, wood pulp of different grades is illustrated, and the characteristic appearance of sawdust or dust from certain types of woodworking machinery is shown in Plate IV, C. The bundles or clusters of fibers are characteristic of such materials. Typical samples of infusorial earth (kieselguhr) are shown in Plate IV, D and E. It should be noted that, as plainly shown in the figures, widely differing types of infusorial earth exist, forms of organisms appearing in one sample which will not be found in another. The general appearance of shell remains is a definite indication of the presence of diatomaceous or infusorial earth. The sample shown in Plate IV, D, was obtained, through the courtesy of Dr. G. P. 67709°-Bull, 51-13-4 Merrill, from the National Museum, Washington, D. C. (Specimen No. 6555, from Cornwallis, Nova Scotia.)

The appearance of the "husks" or crude fiber from coarse wheat flour (middlings), after hydrolysis of the starch, is shown in Plate IV, F; the cellular structure of the irregularly shaped particles of fiber is readily seen.

A and B, Plate V, represent cellulose (cotton) and nitrocellulose, respectively. These two materials can not be distinguished from each other by microscopic examination in ordinary light, but in polarized light a decided difference is noted, the unnitrated fibers appearing in brilliant colors and the nitrated fibers dark.


In the case of the presence of cereal products it is often of value to make a microscopic examination of the residue insoluble in water before hydrolysis of the starch. In Plate V, C, D, and E, such materials are shown. C represents ordinary fine wheat flour; D, wheat flour mixed with wood pulp; E, coarse wheat flour or middlings; and F, corn meal. Characteristic differences in the appearance of the starch granules of wheat and corn are of aid in identifying these cereals, the wheat starch granules being in general well rounded or oval, whereas the cornstarch granules are almost always distinctly polygonal in shape.

### DETERMINATION OF ASH.

The remaining sample of residue from acid extraction is used for the determination of ash, and may be either incinerated in the crucible that has been used for extraction, or the residue, together with the asbestos mat, may be removed to a platinum crucible and ignited; in this case there is subtracted from the ash the known weight of asbestos present in the mat. The ash of an ordinary dynamite, containing only wood pulp, sawdust, or corn meal as absorbents, will seldom amount to more than 0.20 per cent. When the amount of ash present is as much as 0.5 per cent the ash should in all cases be examined under the microscope to determine the possible presence of infusorial earth or other inorganic material (pulverized glass, sand, etc.), provided the presence of these materials has not already been detected by the microscopic examination. A high ash content may also indicate that either the water or acid extractions have not been complete. In this respect the ash determination may be regarded as a check on the analysis.

## VARIATIONS DUE TO METHOD OF ANALYSIS.

In order to ascertain to what extent the results of analysis of a dynamite would be effected by variations in the method of analysis, uniform samples of a 45 per cent dynamite were submitted to the laboratories of 11 explosives works, with the request that analyses be



A. WOOD PULP NO. 1 (X 50).



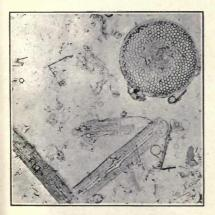
B. WOOD PULP NO. 2 (X 50).



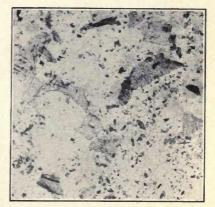
C. SAWDUST (X 25).




D. INFUSORIAL EARTH NO. 1 (X 150).



E. INFUSORIAL EARTH NO. 2 (X 150).



F. CRUDE FIBER FROM WHEAT MID-DLINGS (X 25)



made by the methods regularly in use in each laboratory and results reported, together with brief notes as to the method used.

The samples were prepared as follows: Fifty cartridges of a lot of 45 per cent dynamite were opened, about two-thirds of each cartridge removed (the ends being rejected), and broken up finely in a porcelain dish by means of a horn spoon. All of these portions were then mixed together very thoroughly in a large porcelain dish. From this uniform mixture about 20 sample bottles (150 c. c. capacity) were filled, the contents of each bottle then being emptied out separately into a dish, carefully mixed again, and replaced in the bottle. Each sample represented about 150 grams.

Eleven of these samples were sent to different laboratories, as noted above, and seven of them analyzed in the bureau's explosives chemical laboratory by different analysts. Careful instructions were sent with each sample, that, in order to compensate for any segregation occurring in shipment, the entire sample should be thoroughly mixed before analysis.

The results of the analyses of these samples are shown in the following table:

1	2	8	4	5	6	7	
Comple		Nitro-	Potas-	Calcium	Wood	Nitrogi	ycerin.
Sample No.	Moisture.	glycerin.	sium ni- trate.	carbon- ate.	pulp.	By direct weighing.	By ni- trometer
A	1.21	43.90	39.14	1.02	14.73		
A B C	.89	44.99	38.40	1.15	14.57		
D	.99	44.77 45.25	38.75 38.62	1.06	14.59 14.24		
Ē	1.05	44.52	38.05	1.28	15.10		
Fa	1.02	42.29	41.02	1.15	14.52		
G	.41	44.91	39.04	1.12	14.52		
HJ	1.35 1.22	44.86 44.98	38.09 38.48	1.28 .99	14.42 14.37		
K b L	1.60	44.50	37.40	1.00	15.50		
M	1.00	45.70	37.57	$1.17 \\ 1.15$	14.56 14.62		
N O	1.19	45.50	37.54	1.15	14.02	45.87	45.22
P1	1.04	45.35	37.66	1.10	14.85	45.31	45.17
P2	1.26	45.22	37.33	1.20	14.88		
P3	.98	45.24	37.87	1.21	14.70		
Q	1.18	45.42	37.60	1.19	14.61	45.41	45.14

Analyses of uniform samples of dynamite.

• The remarkable difference noted in the analysis of this sample as compared with all other samples, is due to the fact that, through misunderstanding, this sample was not mixed on being received. After several analyses had been made with widely varying results, the remainder of the sample was mixed by rubbing through sleves. This treatment probably resulted in considerable loss of nitroglycerin. Sample F is therefore not considered in the discussion of results. • No report received.

Samples A to L were analyzed in the laboratories of various powder companies and samples M to Q in the bureau's laboratory; P2 and P3 were analyzed by men under instruction, not members of the laboratory force of the bureau.

## DISCUSSION OF ANALYSES.

# MOISTURE.

The methods employed were as follows:

Samples E, J, and M to Q, inclusive—3 grams desiccated on watch glass over  $H_2SO_4$  for 3 days (0.98–1.26 per cent).

Sample A—6 to 10 grams on watch glass, 3 days over  $H_2SO_4$  (1.21 per cent).

Sample B-3 grams on watch glass, 2 days over CaCl<sub>2</sub> (0.89 per cent).

Sample D—6 grams on watch glass, 24 hours over  $H_2SO_4$  in vacuum (0.91 per cent).

Sample C—2 grams on watch glass, 24 hours over  $H_2SO_4$ , 15 inches vacuum (0.99 per cent).

Sample H—5 grams in Gooch crucible, 48 hours over  $H_2SO_4$  at 40° C. (1.35 per cent).

Sample G-10 grams in 4-ounce bottle, dry-air current passing over surface of sample for 24 hours (0.41 per cent).

Sample L-10 grams in drying tube, dry-air current passing through sample for 24 hours (1.60 per cent).

It is noted that desiccation on a watch glass over  $H_2SO_4$  for three days gave only 0.3 per cent maximum variation, results obtained with the aid of vacuum for 24 hours being a little low. Two days over CaCl<sub>2</sub> gave low results. High results were obtained by desiccating at 40° C. and by passing dry air through the sample, from loss of nitroglycerin under these conditions. Passing dry air over the surface of the sample gave low results, as might be expected.

#### NITROGLYCERIN.

The results obtained in the bureau's laboratory with samples M to Q varied from 45.22 to 45.70 per cent. Samples of 5 to 10 grams in Gooch crucibles were extracted for one hour with U.S.P. ether (96 per cent) in the Wiley apparatus and the residues dried five hours at 100° C. The loss in weight minus the moisture previously determined was taken as the nitroglycerin content. Samples B, E, and J were analyzed in the same manner, giving results from 44.52 to 44.99 per cent. Samples A, C, D, G, and L were extracted with ether by means of suction, 7 to 10 grams of sample being treated with five or six successive portions of ether (amounts varying from 50 to 120 c. c.). Samples A, C, and D were dried to constant weight in steam ovens after extracting (the time of drying not noted); G was dried at 100° to 105°, and L for two hours at 95°. The results varied from 43.90 to 45.25 per cent. The results obtained in the bureau's laboratory (45.22 and 45.70 per cent) are uniformly higher than those obtained in other laboratories (43.90 to 45.25 per cent). BUREAU OF MINES

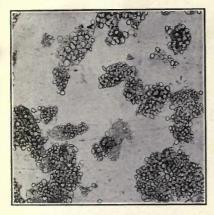
BULLETIN 51 PLATE V



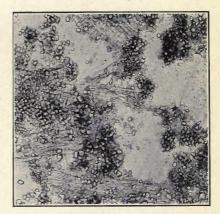
A. CELLULOSE (COTTON) (X 50).



B. NITROCELLULOSE (X 50).



C. WHEAT FLOUR (FINE) (X 50)




D. WHEAT FLOUR (FINE) AND WOOD PULP ( $\times$  50).



E. WHEAT FLOUR (MIDDLINGS) (X 50).



F. CORN MEAL (X 50).



Nitrometer determinations on three samples (column 7) showed the true nitroglycerin content of the evaporated ether extracts to be approximately 45.2 per cent.

No explanation can be given for the large number of results in which the amounts of nitroglycerin found are uniformly low, except failure to observe one or more of the following precautions: (1) The extraction must be complete; (2) the residue must be dried to constant weight at a temperature of about  $100^{\circ}$  C.; (3) the dried residue must be cooled in an efficient desiccator and weighed as soon as cooled.

#### POTASSIUM NITRATE.

The results obtained in the bureau's laboratory varied from 37.33 to 37.87 per cent. The determination was made by extracting the residue insoluble in ether with about 200 c. c. of water, and determining the nitrate in an aliquot part of the water solution by evaporation, as described on page 44. No correction was made for traces of chlorides, etc., in the solution. The determination on sample H was made in the same manner, giving 38.09 per cent, while on sample L an aliquot portion of the water extract was analyzed in the nitrometer with a result of 37.40 per cent. All the remaining samples were extracted with water, the insoluble residues dried at about 100 C°. and weighed, the loss of weight being regarded as potassium nitrate. This method gave high results (38.05 to 39.14 per cent) owing to the water-soluble organic matter extracted from the wood pulp.

### CALCIUM CARBONATE.

In samples L to Q the calcium carbonate was determined gravimetrically in the dilute-acid extract; in samples C and D by direct titration of the residue insoluble in water, or of the ash left after burning off the pulp; in A, B, E, and J the loss of weight on extraction with dilute acid was considered as calcium carbonate, while in G and H the ash was assumed to be entirely calcium carbonate. The variations are of minor importance and no conclusions can be drawn from the results.

## WOOD PULP.

Variations in the method of determining the potassium nitrate influence the proportion of wood pulp reported. When the loss of weight on extracting with water is assumed to be entirely potassium nitrate, in spite of the fact that it contains considerable organic matter extracted with the wood pulp, the proportion of wood pulp found will be lower than if the nitrate is determined by a direct method and the wood pulp by difference. The percentage of wood pulp being found by subtracting the sum of all other constituents from 100 per cent, no comparison of results is possible.

# GELATIN DYNAMITE.

additionin oill really

Unlike ordinary dynamite, which contains nitroglycerin absorbed in a porous material, gelatin dynamite contains nitroglycerin combined with nitrocellulose to form a plastic solid. When nitroglycerin is warmed with nitrocellulose containing about 12 per cent of nitrogen, the nitroglycerin dissolves the nitrocellulose, and a thick, viscous mass is produced which resumes a jelly-like consistency as soon as it has cooled. When as little as 3½ per cent of nitrocotton is dissolved in nitroglycerin at 60°, the material should form a jelly-like nonflowing mass when cooled to ordinary temperatures, but when smaller amounts of nitrocellulose are used the viscosity of the solution becomes less. The explosive known as "blasting gelatin" consists of about 93 to 90 per cent of nitroglycerin and 7 to 10 per cent of nitrocellulose, and is a translucent, jelly-like mass, containing the highest percentage of nitroglycerin used in any solid explosive.

Any explosive containing nitroglycerin combined with nitrocellulose in connection with an active base consisting of a nitrate and combustible material is termed a "gelatin dynamite." The gelatin dynamites have many properties that make them desirable for mining work, their greatest advantage being that they are almost unaffected by water.

## SAMPLING.

The coherent, pasty, doughlike consistency of gelatin dynamite renders the preparation of a uniform sample much more difficult than is the case with ordinary dynamite.

A sample is prepared from one or more cartridges by cutting off portions from different parts of each stick; these portions are then cut into thin pieces and broken up as finely as possible by means of an aluminum or platinum spatula. The use of a steel spatula or knife is not to be recommended. The sample so prepared is well mixed and bottled, and because of its tendency to form a solid mass again on standing, it should be analyzed as soon as possible after being prepared.

The ingredients that may be found in the various types of gelatin dynamite are nitroglycerin; nitrocellulose; sulphur; rosin; sodium, potassium, or ammonium nitrate; calcium or magnesium carbonate; wood pulp; and cereal products.

Moisture is determined in the manner previously described.

The extraction with ether is made as for dynamite except that ether distilled over sodium (that is, ether free from alcohol) is used in order to avoid the partial solution of the nitrocellulose. Nitrocellulose is insoluble in pure ether, but a small percentage of alcohol present as an impurity may cause the solution of a considerable proportion of this constituent, and as the amount of nitrocellulose is usually only 0.5 to 2 per cent its determination should be accurate.

The ether solution containing the nitroglycerin, sulphur, and rosin is treated in the manner already described, and the water extraction of the dried and weighed insoluble residue is made in the usual way.

### SULPHUR.

If the percentage of sulphur is unusually high, or if the extraction with ether has not been continued long enough, some sulphur may remain in the dried residue left after water extraction, in which case an additional extraction is made with carbon disulphide in the Wiley apparatus, the same method as described for the ether extraction being used. After the extraction with carbon disulphide has been made, the crucibles should be sucked dry and the carbon disulphide allowed to evaporate in a warm place before the crucibles are placed in the oven, as the vapors of carbon disulphide are very inflammable and may ignite in the oven. The crucibles with their dried residue are weighed and the loss of weight considered as sulphur.

The extraction with water is next made as before described.

## NITROCELLULOSE.

Nitrocellulose is now removed by means of a suitable solvent. The pyroxylin cotton usually employed as a gelatinizing agent is soluble in a mixture of two parts ether and one part alcohol, but as all grades of nitrocellulose are more readily soluble in acetone than in ether alcohol it is customary to use acetone as the solvent.

The extraction with acetone is made by separating the dry residue from the crucible, leaving the mat intact if possible, placing the residue in a small beaker and covering it with acetone. The mixture is allowed to stand for three to four hours, with frequent stirring to dissolve completely the nitrocellulose, and is then filtered through the original crucible, washed with acetone, dried in the usual manner, and weighed. The loss of weight represents nitrocellulose plus a small amount of extract from the wood pulp. The wood pulp extract is usually so small that it may be disregarded, but a check on the nitrocellulose determination may be made by evaporating the acetone solution to a small volume (about 20 c. c.), and diluting gradually with a large volume of hot water (about 100 c. c.), which drives off the volatile solvent, precipitating the nitrocellulose as a white flocculent mass. The precipitate is then filtered off, dried, and weighed as nitrocellulose. The remainder of the analysis is conducted as is that described for straight dynamite.

Some of the older types of gelatin dynamites contained small amounts (1 to 2 per cent) of paraffin, but this is an unusual ingredient and is more frequently found in ammonia dynamite. (See p. 57.)

Ammonia gelatin dynamite is a type that has of recent years assumed commercial importance. It differs from ordinary gelatin dynamite in the fact that it contains ammonium nitrate in addition to the usual constituents of the former. As in the ammonia dynamites, discussed later, so here the ammonium nitrate is usually previously coated with vaseline, paraffin, or other waterproofing material, and is neutralized with zinc oxide.

In the analysis of gelatin dynamite it should be remembered that trade custom has led to an erroneous system of designating the strength of explosives of this class. Thus a gelatin dynamite containing about 30 to 33 per cent of nitroglycerin and about 1 per cent of nitrocotton is called a "40 per cent" strength gelatin dynamite. This unfortunate practice undoubtedly had its origin in the fact that, as gelatin dynamite is much denser than ordinary dynamite, and a greater quantity can therefore be placed in a hole, it was assumed to be stronger. Comparative tests indicate that, weight for weight, a so-called "40 per cent" strength gelatin dynamite containing 33 per cent nitroglycerin is much weaker than is an ordinary "straight" dynamite containing 40 per cent nitroglycerin.

to a read braker and coverant it will accord . The minute

## AMMONIA DYNAMITE.

The usual type of ammonia dynamite is practically a "straight" dynamite in which a large part of the nitroglycerin is replaced by ammonium nitrate. Sulphur is sometimes a constituent of this type of explosive, and frequently the wood pulp is wholly or largely replaced by coarse flour or middlings. The ammonium nitrate is generally protected from hygroscopic influence by a coating of vaseline or paraffin and is neutralized with zinc oxide. These ingredients are added to the ammonium nitrate in the course of its manufacture while the crystals of the ammonium nitrate are still hot.

In the analysis of such explosives the determination of moisture and extractions with ether, water, and acid are carried out as previously described. An additional extraction with carbon disulphide is usually necessary in order to remove all of the sulphur; this is done after the water-soluble salts have been extracted.

One portion of the ether extract is used for the determination of nitroglycerin in the nitrometer and the other for the determination of the sulphur and vaseline or paraffin.

The method for the analysis of the ether extract as described on pages 41 and 42 is the scheme of separation followed when both sulphur and vaseline, or paraffin, are present with the nitroglycerin, although several other methods are applicable and give reliable results.

The nitroglycerin may be destroyed by means of caustic alkali, which also dissolves any resin present; the solution is decanted from the residue of paraffin, or vaseline, and sulphur; the resin is precipitated with hydrochloric acid, filtered, dried, and weighed. The residue of sulphur and paraffin or vaseline is treated with hot ammonium sulphide which dissolves the sulphur; this solution is cooled, decanted, and the vaseline or paraffin adhering to the beaker is washed, dried, and weighed. The weight of sulphur is found by difference.<sup>a</sup>

The water extract contains both ammonium and sodium nitrates, together with water-soluble organic material from the flour or other absorbent. If zinc oxide has been used as the antacid, all of this component will generally be found in the water extract, since the small amounts used are readily soluble in ammonium nitrate solutions.

<sup>•</sup> Gody, L., Traite théorique et pratique des matières explosives, 1907, pp. 388-389.

An aliquot part of the water extract is evaporated in a platinum dish on a steam bath, the ammonium nitrate volatilized, and the organic matter burned off by careful heating over a burner. A little nitric acid is added to oxidize to nitrate any nitrite resulting from reduction, as described on page 44. In heating this residue care must be taken to avoid decomposition of the zinc nitrate, or else the heating should be strong enough to convert it entirely to zinc oxide. Either of the following methods may be used:

(1) The residue, after evaporation of the nitric acid on the steam bath, is dried at about 110° to 120°, and weighed as NaNO<sub>3</sub> and  $Zn(NO_3)_2$ . This residue is then dissolved in water and the zinc precipitated with sodium carbonate, filtered, ignited, and weighed as ZnO. The weight of NaNO<sub>3</sub> and Zn(NO<sub>3</sub>)<sub>2</sub> minus (2.33 times the weight of ZnO) equals NaNO<sub>3</sub>.

(2) The residue obtained as above is heated gently over a burner until the evolution of oxides of nitrogen from the decomposition of the zinc nitrate has ceased, care being taken that the temperature is not high enough to cause a loss of sodium nitrate. The residue is now weighed as NaNO<sub>3</sub> plus ZnO, then treated with water to dissolve the NaNO<sub>3</sub>; the ZnO is filtered on a Gooch crucible, ignited, and weighed as ZnO, the NaNO<sub>3</sub> being found by difference from the combined weight. The filtrate containing the sodium nitrate should be tested with ammonium sulphide to assure that the zinc has been entirely converted to insoluble zinc oxide.

Zinc may be determined in a separate portion of the water extract by adding ammonia, precipitating with hydrogen sulphide, and filtering off the precipitated zinc sulphide. The precipitate is washed and, without drying, dissolved in a small amount of nitric acid, and evaporated to dryness. Any free sulphur is thus oxidized. The residue is treated with a little sulphuric acid and again evaporated to dryness over a burner at a dull-red heat until the free acid has been volatilized. Little, if any, decomposition of the zinc sulphate results from this heating. The treatment with sulphuric acid and heating should be repeated until a constant weight of ZnSO<sub>4</sub> is obtained. This method is convenient and has been found to check well with the methods described above.

Ammonium nitrate is determined directly with a separate portion of the water extract by the usual method of distilling from a solution made strongly alkaline with KOH, collecting the distillate in a known volume of standard  $H_2SO_4$ , and titrating the excess of acid with standard alkali, cochineal being used as an indicator.

In regard to the determination of ammonium nitrate, the possible effects of several influencing factors have been investigated. Stillman and Austin state that ammonium nitrate is slightly soluble in ether,<sup>a</sup>

<sup>&</sup>lt;sup>a</sup> Kast, H., Anleitung zur chemischen und physikalischen Untersuchungen der Spreng- und Zündstoffe, 1909, p. 980.

and several other authors have noted that correction should be made for this solubility.

Ten-gram samples of pure ammonium nitrate were desiccated to constant weight over sulphuric acid and were extracted with U. S. P. (96 per cent) ether for one hour in the Wiley apparatus. On drying to constant weight in vacuum desiccators a maximum loss of only 0.10 per cent was noted. Additional drying of the same samples at 70° for 18 hours caused a further loss of 0.07 to 0.15 per cent. On continuing the drying at 90° to 100° further losses calculated as percentages of the original sample were as follows:

Time of	Total loss, per cent.		
drying.	Sample 1.	Sample 2.	
Hours. 2 5 24 120 240	0.03 .03 .07 .33 .62	0.04 .05 .11 .39 .67	

Loss in weight of ammonium nitrate dried at 90° to 100°.

The above-mentioned experiments show that the loss of pure ammonium nitrate by the ether extraction and by subsequent drying for several hours at 70° or 100° is very slight—not over 0.25 per cent.

That the loss on drying depends on the surface exposed was shown. by drying, at 90° to 100°, 5-gram samples spread on 3-inch watch glasses. The losses were as follows:

Loss in weight of ammonium nitrate dried on 3-inch watch glasses at 90° to 100° C.

Time of	Loss of weight, per ce			
drying.	Sample 1.	Sample 2.		
Hours. 5 24 48 120 168	0.34 .88 2.03 6.11 7.09	0.33 .98 1.57 4.64 5.84		

In this case the much greater surface of samples exposed caused a much more rapid volatilization.

In the analysis of an explosive containing zinc oxide, it must be remembered that in addition to mere volatilization there is possible still further loss from the decomposing action of the ZnO on the ammonium nitrate. This is shown by the following experiment: Two 10-gram samples of ammonium nitrate were ground in a mortar, 0.5 gram zinc oxide being well mixed with one sample. The two samples were then placed in crucibles and heated at 100°. The losses in weight are given in the table following: Loss in weight of ammonium nitrate with and without zinc oxide on heating at 100°.

ender int	Loss in weig	ht, per cent.
Time.	Ammo- nium ni- trate.	Ammo- nium ni- trate plus 5 per cent of zinc oxide.
Hours. 2 18 48	0.02 .11 .16	0.61 1.07 1.13

The effect of too high temperature of drying is shown more clearly in the following experiments with an ammonium nitrate explosive of the "permissible" class, containing nitroglycerin. The explosive contained about 75 per cent of  $NH_4NO_3$  and 1.4 per cent of ZnO. Six 10-gram samples were extracted with ether in the usual manner to remove the nitroglycerin. Two of the extracted samples were dried over night at 100° C., two over night at 70° C., and two for 24 hours in vacuum desiccators to constant weight. The samples were then extracted with water, dried five hours at 100° C., and the loss in weight noted. Ammonium nitrate was determined in the water solutions by the distillation method previously described. The results are tabulated below:

Effect of different methods of drying ammonium nitrate explosives after ether extraction.

And a same sheet		Los	s of weig	ht, per c	ent.		NHAN	O. in wa	ter solu-
Method of drying.	Ether extraction.		Water extraction.		tion, per cent.				
the pay reaching a los	High.	Low.	Mean.	High.	Low.	Mean.	High.	Low.	Mean.
In a 100° oven. In a 70° oven. In a vacuum desiccator	13.48 11.72 11.68	13.10 11.64 11.57	13.29 11.68 11.63	77.58 79.29 79.22	77. 23 79. 09 79. 11	77.40 79.19 79.17	75.01 75.31	71.76 74.78 75.20	71.76 74.90 75.25

[Determinations by J. H. Hunter.]

These results show clearly that drying at 100° after extraction with ether causes a considerable loss of ammonium nitrate, most of the loss being due to decomposition of the nitrate by the zinc oxide.

The sum of the amounts of sodium nitrate, ammonium nitrate, and zinc oxide found in the water solution will be less than the total water extract, since the latter, as before noted, includes watersoluble organic material from the wood pulp, flour, or other carbonaceous absorbents. This organic material is added to the amount of starch, etc., removed by hydrolysis and reported as "starch," as has been noted on a previous page.

60

### LOW-FREEZING DYNAMITE.

the design interested of the second ball and the

Nitroglycerin congeals or freezes at a temperature of about 8° C.  $(46^{\circ} \text{ F.})$ , and as nitroglycerin in the frozen condition is much less sensitive to the action of a detonator than when in the liquid condition, explosives containing frozen nitroglycerin usually fail to explode when attempts are made to use them.

As the outdoor temperature for several months in the year is on the average below the temperature at which nitroglycerin explosives freeze, many efforts have been made to prepare low-freezing explosives, which, without being thawed, may be used at temperatures lower than that at which ordinary nitroglycerin explosives are frozen. Some types of nonfreezing explosives contain ammonium nitrate mixed with nitrostarch, nitrotoluene, or similar material, but those explosives to which the term "low-freezing" is usually applied contain nitroglycerin mixed with the liquid nitrotoluenes, with crystalline dinitrotoluene or trinitrotoluene, with the nitrochlorhydrins or other materials, it having been shown, for example, that 20 per cent of dinitrochlorhydrin in nitroglycerin reduces the temperature at which the mixture will freeze to about -12° C., a and by the use of mixtures of nitroglycerin and dinitrotoluene explosives are prepared which may be used at temperatures considerably below 0° C.

Many low-freezing explosives are marked with the designation "L. F." upon their wrappers; but even in the absence of this notice of the nature of the explosive a low-freezing dynamite may frequently be distinguished by the odor of nitrotoluene, or by the color test for nitrosubstitution compounds made on the ether extract as described under "Qualitative examination," on pages 17 and 18.

### DETERMINATION OF NITROSUBSTITUTION COMPOUNDS.

With low-freezing dynamites the methods of sampling and of determination of moisture are carried out in the manner already outlined. The extraction with ether is also made in the usual manner, and one of the samples of ether extract is used, as outlined on a preceding page, for the determination of resins, sulphur, or other ingredients. The other sample of ether extract is used for the determination of the nitroglycerin and nitrosubstitution products.

<sup>•</sup> Roewer, F. A., Proc. 6th Int. Cong. App. Chem., vol. 1, 1906, p. 541.

So far as is known by the writers, no satisfactory method has yet been found for the direct determination of nitrosubstitution compounds in the presence of nitroglycerin. The analysis of such mixtures is generally made by determining the nitroglycerin by means of the nitrometer (p. 35), and finding the amount of nitrosubstitution compound by difference. The nitrosubstitution compounds are not decomposed in the nitrometer as are the nitric esters.

It is interesting to note, however, that if mononitrotoluene is present the amount of nitroglycerin found by means of the nitrometer does not represent the true amount of this ingredient in the mixture. It has been found a that a portion of the nitric acid liberated from the nitroglycerin by the action of the sulphuric acid used in the determination is taken up by the mononitrotoluene present, the latter becoming quantitatively nitrated to dinitrotoluene. Thus, if the amount of nitroglycerin in the ether extract is not in excess of the theoretical amount required to yield sufficient nitrogen to convert all the mononitrotoluene to dinitrotoluene, no evolution of nitric oxide will result. In other words, the error in the determination of nitroglycerin is equal to about 0.5530 gram of nitroglycerin for each gram of mononitrotoluene present. Pure crystalline dinitrotoluene or trinitrotoluene was found to have no effect on the determination, and the same was found to be true of the so-called "liquid trinitrotoluene." "Liquid dinitrotoluene," however, causes an error amounting to 0.0628 gram of nitroglycerin for each gram of the nitrosubstitution product. This error was shown to be probably due to the presence of mononitrotoluene in the liquid dinitrotoluene.

These results show that the nitrometer method for determination of nitroglycerin is not reliable if mononitrotoluene is present. The latter is, however, seldom used in low-freezing dynamites, and in the case of the more commonly used liquid dinitrotoluene, the resulting error is not large. For example, in an explosive containing 25 per 'cent of nitroglycerin and 10 per cent of liquid 'dinitrotoluene, the error in the determination of nitroglycerin would amount to 0.628 per cent, or the amount of nitroglycerin found would be 24.37 per cent instead of 25 per cent.

Further information may be gained by determining the total nitrogen of both the nitroglycerin and the nitrosubstitution compound by a modification of the Kjeldahl method and deducting the nitrogen of the nitroglycerin, the difference being the nitrogen of the nitrosubstitution compound. From this nitrogen the amount of the latter can be calculated. This method is of value only if the

a Storm, C. G., The effect of nitrotoluenes on the determination of nitroglycerin by means of the nitrometer, Proc. 8th Int. Cong. App. Chem., vol. 4, 1912, p. 117.

nitrosubstitution compound has been identified by the preliminary examination.

Another method for the determination of the total nitrogen of such mixtures, as well as the ester nitrogen, is that of Berl and Jurrissen,<sup>a</sup> in which a so-called "decomposition flask" is used. By means of sulphuric acid and a small amount of mercury in a vacuum the decomposition of nitroglycerin or other nitric ester is effected and the resulting volume of nitrogen oxide (NO) measured. A second sample of the mixture is treated in the same manner after a preliminary oxidation with chromic acid and sulphuric acid, whereby the total nitrogen is converted to nitrogen oxide (NO). The difference between the two volumes of nitrogen oxide (NO) equals that resulting from the nitrosubstitution compound.

The remainder of the analysis—the extractions with water, acid, etc.—is conducted in the manner previously described and should present no further difficulties.

a Berl, E., and Jurrissen, A. W., Über gasvolumetrische Analyse mit dem "Zersetzungskolben" und die Stickstoffbestimmung in rauchschwachen Pulvern. Zeitschr. angew. Chem., vol. 23, 1910, p. 241.

mathed of exception will allow a following to the other existent

### GRANULATED NITROGLYCERIN POWDER.

When ordinary dynamite is used in blasting any material of a consistency resembling that of earth or clay, little of the energy of the explosive does useful work, because the soft and compressible nature of the material blasted allows the greater part of the energy of the explosive to be used in compacting the material and in producing a cavity. Consequently, gunpowder has been largely used in all places where earth, clay, or other soft material was to be dislodged. In the blasting of the banks of railroad cuts there are often places where a soft, but somewhat consolidated material, intermediate between earth and hard rock, has to be blasted. Such a material might be a soft shale, for example, or a friable and easily crumbled sandstone, and for dislodging it neither ordinary blasting powder nor ordinary dynamite is particularly suitable. In the year 1876 E. Judson patented an explosive consisting of a low-grade gunpowder made by heating and mixing together coal, sulphur, sodium nitrate, etc., granulating the mixture, and then coating this nonabsorbent granulated dope with a small amount of nitroglycerin. The proportion of nitroglycerin used-often as little as 5 per centwas such that had it been absorbed by the grains of explosive it would not have been capable of detonation, but by remaining wholly or largely upon the surface of the grains the use of a detonator brought about its explosion and the simultaneous ignition of the gunpowder base which it covered. Such an explosive, as a result of the detonation of the nitroglycerin, produces an initial blow sufficient to crack and fissure the partly consolidated material in which it is placed. The action of the gunpowder mixture that forms the larger part of the explosive so heaves and moves the broken-up mass as to make easy its removal with steam shovels.

Granulated nitroglycerin powders, or "free-running" explosives, have been very much used in the excavation of earth and are commonly known as Judson powder (after the inventor), bank powder, or railroad powder. In the analysis of low-grade granular powder, moisture is determined by the standard method, and the usual method of extracting with ether is followed. In the ether extract are usually found large proportions of sulphur, rosin, etc., besides the nitroglycerin. The proportion of sulphur commonly used in low-grade granular powder is so considerable that usually it is not all removed by extraction with ether.

The determination of nitrates in the residue after ether extraction is made in the manner already outlined for ordinary dynamite; an additional extraction with carbon disulphide is necessary to remove the sulphur not extracted by means of ether.

As antacids are seldom added to low-grade granular explosives, the extraction with dilute acid may generally be omitted; but if the qualitative examination has indicated the presence of an antacid, its determination is made as already described.

The residue remaining after the extractions with ether, water, and carbon disulphide is usually bituminous coal, although charcoal or other carbonaceous material may be found. An examination under the microscope or with a hand magnifier will usually show with sufficient certainty the nature of the insoluble residue, and the presence of bituminous coal may generally be confirmed by a volatile-matter determination made by heating the solid residue in a small crucible over a Bunsen flame.

The separation and determination of the ingredients of the ether and water extracts is carried out by the methods previously described.

" WEITHE STREET STREET STREET

when through which the matched will pare in course to the faile

67709°-Bull. 51-13-5

#### BLACK POWDER.

The general term "black powder" is applied to several explosives of nearly similar composition, including chiefly black blasting powder, black gunpowder, and black fuse powder. As their chemical examination involves identical problems, they are here treated as one general class.

Black blasting powder usually consists of a mixture of sodium nitrate, sulphur, and charcoal, whereas black gunpowder is generally a mixture of potassium nitrate, sulphur, and charcoal. The real difference between "gunpowder" and black blasting powder is one of use, since some blasting powder containing potassium nitrate as the oxidizing material has been made, and, similarly, there is record of gunpowder having been made from sodium nitrate. Although black blasting powder is usually made in larger grains than gunpowder, yet for certain purposes, particularly for large cannon, grains of gunpowder have been made even larger in size than the customary kinds of blasting powder, and again finely granulated blasting powder has been made for use where a quick-acting explosive, yet one not so rapid as dynamite, was desired.

The black-powder composition used in the ordinary miner's safety fuse and known as "fuse powder" is much similar to the ordinary grade of gunpowder, but is of very fine granulation (usually 40 to 100 mesh), and contains potassium nitrate as its oxidizing agent.

### PHYSICAL EXAMINATION.

#### GRANULATION OR AVERAGE SIZE OF GRAINS.

The determination of the granulation of black powder is made by a series of standard sieves, but this examination is not usually required in connection with chemical analysis, and can be made only where a large sample of the powder is available. The standard sizes of grains of black blasting powder, together with a statement of the size of screen through which the material will pass, is given in the following tabulation:<sup>a</sup>

a Munroe, C. E., and Hall, Clarence, A primer on explosives for coal miners. Bureau of Mines, Bull. 17, 1911, p. 17.

Relation between sizes of black blasting powder and separating sieve.

Size of grains.	Diameter of round holes in screens through which grains pass.	Diameter of round holes in screens on which grains collect.
CCC CC F FF FFF FFFF	\$2   inch     \$1   inch     \$2   inch     \$2   inch     \$2   inch     \$2   inch     \$2   inch     \$2   inch     \$4   inch	41 inch 41 inch 41 inch 42 inch 42 inch 43 inch 43 inch 44 inch 44 inch 45 inch 46 inch 47 inch

& Or 28-mesh bolting cloth.

### GRAVIMETRIC DENSITY.

By "gravimetric density" is meant the "apparent specific gravity" of the explosive, or the ratio that the weight of the powder contained in a given volume bears to the weight of water that would exactly fill the same volume. Gravimetric density or apparent specific gravity is therefore not only a factor of the true density of the powder, but is also influenced by the size and the shape of the grains, since obviously the space occupied by voids, or the space between grains, must vary with the shape and size of the grains.

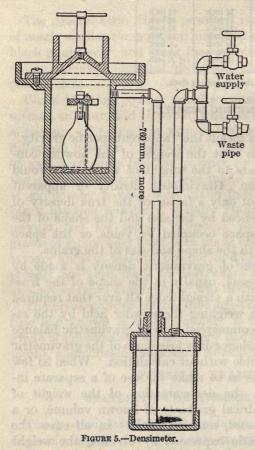
The standard determination of gravimetric density is made by pouring the powder into a vessel, usually in the shape of the frustrum of a cone, striking off with a straightedge all over that required to fill the measure, and then weighing the powder held by the receiver. Plate II, B, shows a commercial type of gravimetric balance for this purpose. With this balance direct readings of the gravimetric density of a powder are possible without calculation. When so few determinations must be made as to make the use of a separate instrument seem unnecessary, the determination of the weight of powder contained in a cylindrical graduate of known volume, or a standard pint or quart measure, may be made. In all cases the gravimetric density is the ratio expressed by dividing the weight of powder required to fill the measure even full by the weight of water from the same measure even full.

The gravimetric density of black powders varies over a considerable range, from about 1 to 1.3.

#### ABSOLUTE DENSITY.

By "absolute density" is meant the true specific gravity of the powder, the air space between grains being disregarded and only the density of the grains being considered. Owing to the fact that both sodium and potassium nitrates are readily soluble in water, it is not possible to make this determination with black powder by the picnometer method with water, so that a number of instruments involving the use of mercury have been designed by different investigators.

The form of instrument used by the Bureau of Mines is illustrated in figure 5, and was devised by one of the authors.<sup>a</sup> The apparatus consists of a reservoir and means for introducing within this reser-



voir a picnometer bottle containing the powder whose density is to be determined. By opening the water-supply valve the mercury is raised within the reservoir, and on closing it and opening the waste-pipe valve the water pressure is removed from the mercury in the lower reservoir. A Torricellian vacuum is thus created in the dome above the bottle; most of the air in the bottle escapes and is replaced with mercurv. The operation is repeated until the air in the bottle is completely replaced. With this instrument the determination of the absolute density of black powder may be quickly and accurately made.

### SAMPLING.

About 50 to 100 grams of the original sample is crushed in small portions in a porce-

lain mortar and passed through an 80-mesh sieve. All precautions are taken to avoid unnecessary exposure of the sample to the air during this treatment. If each portion is placed in a stoppered bottle as soon as sifted, there is no appreciable change in hygroscopic moisture content. The powdered sample is well mixed before its analysis is begun.

<sup>a</sup> Snelling, W. O., Improved densimeter. Proc. 8th Int. Cong. App. Chem., vol. 4, 1912, p. 105. (Chem. Abs., vol. 6, 1912, p. 3524.)

## BLACK POWDER.

### CHEMICAL EXAMINATION.

The chemical examination of black powder consists essentially of the determination of the amounts of moisture, nitrate, sulphur, and charcoal present. The nitrate is readily separated from the sulphur and charcoal by the solvent action of water, and after the residue from water extraction has been carefully dried the sulphur may be readily separated from the charcoal by the action of carbon bisulphide, or other solvent.

The charcoal is always determined by difference. After being dried the charcoal is usually ignited and its content of ash determined.

### DETERMINATION OF MOISTURE.

The determination of moisture is carried out exactly as has been described in the analysis of dynamite (p. 20), a 2-gram sample being spread on a 3-inch watch glass and desiccated for three days over sulphuric acid. It is customary in some explosives laboratories to determine moisture on a sample that is crushed only sufficiently to pass through a 10 to 12 mesh sieve, because in further pulverization the moisture content of the powder may be influenced by atmospheric conditions. Comparative determinations have indicated, however, that unless there is undue exposure in preparing the sample the difference in moisture content between the coarse and the finely powdered sample is slight, and since the nature of black powder is such that a finely powdered sample must be used for chemical analysis it is considered much more convenient to use the same for the moisture determination.

Many authorities recommend that moisture in black powder be determined by drying in an oven at temperatures of 60° to 100° C.<sup>a</sup> As sulphur is more or less volatile at temperatures even slightly above ordinary, the authors thought it advisable to compare the relative merits of oven drying with the desiccation method. A series of determinations was therefore made on large, well-mixed samples of finely ground powder (80-mesh), 2 grams spread uniformly in a thin layer on a 3-inch watch glass being used for each determination. The samples heated in ovens were allowed to cool for 15 minutes in desiccators before weighing. It was found necessary to make the weighings as rapidly as possible in order to prevent increase of weight. The following results were obtained.

<sup>a</sup> Lunge, G., and Berl, E., Chemisch-technische Untersuchungsmethoden, vol. 3, 1910, p. 116; Guttmann, O., Schiess- und Sprengmittel, 1900, p. 48. Results of determinations of moisture in black powder.

#### SAMPLE A.

[Determinations by W. C. Cope.]

Time.	Loss on desiccation over sul- phuric acid.	Loss on drying at 70°.	Loss on drying at 100°.
Hours.	Per cent.	Per cent. 1.00 1.00	Per cent. 1.05 1.10
3 5 72	1.00	1.00 1.00	1.15 1.30

#### SAMPLE B. [Determinations by C. A. Taylor.]

1		0.44	0.57
2		. 46	.78
3		. 50	.94
5		.54	1.07
7		1 03.	1,19
24	0. 42-0. 47	.74	3.70
72	0.46-0.49		

The analysis (calculated moisture free) of sample B was originally as follows: Sodium nitrate, 74.07; sulphur, 10.09; charcoal 15.84. The sample dried 24 hours at 100°, with a loss of 3.70 per cent, was analyzed with the following result: Sodium nitrate, 77.0; sulphur, 6.53, charcoal 16.47. It is therefore evident that there is a loss of sulphur from black powder at 100°, and that this loss is appreciable in even a few hours' heating, whereas at 70° the loss for periods of heating up to five hours is approximately the same as the moisture determined by desiccation.

Desiccation gives practically constant weight in 24 hours, but as the loss of moisture takes place more slowly in coarser samples, a uniform period of three days has been adopted.

Sulphur alone is slightly affected by temperatures up to 100° C. A sample of approximately 5 grams of powdered brimstone (80-mesh) was desiccated for two days over sulphuric acid without loss of weight. It was then dried five hours at 70° C., losing only 0.003 per cent; further drying for five hours at 97° caused a loss of only 0.01 per cent.

### EXTRACTION WITH WATER; DETERMINATION OF NITRATES.

In the determination of nitrates by extraction with water, about 10 grams of the finely ground sample is weighed in a Gooch crucible with asbestos mat and about 200 c. c. of water, in successive portions of 15 to 20 c. c. each, is drawn through the sample by means of suction. The complete solution of the nitrate is hastened by the use of warm or hot water, although 200 c. c. of cold water is usually sufficient. The final portions of water passing through the crucible should be tested for soluble nitrate by evaporation on a glass plate, or an excess of strong sulphuric acid containing a few crystals of diphenylamine may

be added to a few drops of the water, and an intense blue coloration will indicate the presence of nitrate.

The extraction is made on duplicate samples as with dynamite. After the complete removal of the nitrate the crucibles containing the portion insoluble in water are placed in a drying oven at a temperature of about 70° and dried to constant weight, usually overnight, although five hours is generally sufficient. The percentage of loss of weight, minus the moisture content found as described above, represents the total water-soluble material, and includes, in addition to sodium or potassium nitrate, a small amount of water-soluble organic material from the charcoal and the impurities in the original nitrate, such as chlorides and sulphate. An aliquot portion of the water extract is evaporated to dryness on a steam bath, treated with a little nitric acid, again evaporated, heated to slight fusion, and weighed. (See p. 44.) For accurate analysis the amounts of chlorides and sulphates may be determined in separate portions of the water extract and the true nitrate content determined by difference, or a direct determination of nitrate may be made with the nitrometer on a portion of the extract, as previously described.

The water solution should, of course be tested to determine whether sodium or potassium nitrate is present. This determination is conveniently made by heating to redness a clean platinum wire dipped in the solution, and observing the color of the flame through several thicknesses of cobalt glass. Potassium is indicated by its characteristic red color, and the yellow of the sodium flame is entirely cut off by the blue glass. Without the cobalt glass a sodium nitrate powder a should give an intense yellow flame and a potassium nitrate powder a pale pink or lavender flame. If both sodium and potassium nitrates are indicated, a determination of potassium is best made by the sodium-cobalti-nitrate method of Drushel,<sup>a</sup> or the proportions of sodium and potassium nitrates may be calculated with an approximate degree of accuracy from the total weight of nitrates found by evaporation and the percentage of nitrogen in the combined weight of these nitrates as determined by the nitrometer.

The following illustrates the method of calculation employed:

Let a = weight of both nitrates.

x = weight of sodium nitrate.

Then a - x = weight of potassium nitrate.

Let b = percentage of nitrogen found in combined nitrates.

16.47 = percentage of nitrogen in sodium nitrate.

13.87 = percentage of nitrogen in potassium nitrate.

Then  $0.1647x + 0.1387 (a - x) = \frac{ba}{100}$ .

a Bowser, L. T., The determination of potassium by the cobalti-nitrate method. Jour. Ind. and Eng. Chem., vol. 1, 1909, p 791. Solving for x gives the weight of sodium nitrate present in the mixture, and subtracting this from the total weight of the mixture gives the potassium nitrate.

#### EXTRACTION WITH CARBON DISULPHIDE; DETERMINATION OF SULPHUR.

The dried and weighed material left from the extraction with water consists of the sulphur and charcoal. The sulphur is determined by loss of weight on extraction with carbon disulphide in the Wiley extraction apparatus, the method being exactly the same as that used in the extraction with ether.

Because of the fact that it is difficult to obtain carbon disulphide that does not leave a residue of sulphur on evaporation, it is not customary to evaporate the carbon-disulphide extract to dryness and weigh the sulphur dissolved from the powder. This may be done, however, if freshly distilled pure carbon disulphide is used.

### INSOLUBLE RESIDUE, CHARCOAL.

The residue remaining in the crucibles is weighed directly as charcoal after drying to constant weight at about 100°.

In drying the crucibles after the carbon disulphide extraction extreme care should be used to avoid setting fire to the inflammable vapor of the carbon disulphide, as it sometimes happens that the heavy vapor from the crucibles passes down to the flame by which the water oven is heated. Carbon disulphide has the lowest ignition temperature of any material not containing phosphorus, therefore in extracting with carbon disulphide, or in handling the crucibles after extraction, considerable care should be taken to avoid proximity to lights or fire.

#### DETERMINATION OF ASH.

The ash in the charcoal is determined by ignition over a Bunsen burner until all of the carbon has been burned off, and weighing. The ash is usually found to be about 0.5 to 1 per cent of the total powder. In case of an abnormally high ash value it is possible that the extraction with water was incomplete, leaving some nitrate undissolved.

The sulphur used in black powder is almost invariably brimstone, flowers of sulphur not being suitable for this purpose because of the invariable presence of acidity.

In those cases where flowers of sulphur are used, however, it should be noted that the extraction of the sulphur with carbon disulphide will be incomplete. Watts,<sup>a</sup> Gody,<sup>b</sup> and other authorities have called attention to the fact that flowers of sulphur always contain a con-

Watts's Dictionary of Chemistry, 1905, vol. 4, pp. 606-610.

<sup>.</sup> Gody, L., Traite théorique et pratique des matières explosives, 1907, p. 99.

#### BLACK POWDER.

siderable amount of insoluble amorphous sulphur, often amounting to as much as 35 per cent.

Experiments made in the bureau's explosives laboratory with samples of brimstone and flowers of sulphur gave results as follows:

. Relative solubility of flowers of sulphur and brimstone in carbon disulphide.

to a real transmit, are not anifine being drawn tractices than repeated from 5 to 13 times.	Weight of sample.	Loss of weight on extraction.ª	Insoluble substances.
Flowers of sulphur.	Grams.	Grams.	Per cent.
	{ 1.0907	0.7817	23.21
	1.0450	.7472	28.50
	{ 1.1238	1.1230	.07
	1.1004	1.0996	.07

· Extracted two hours in Wiley extraction apparatus with carbon disulphide.

In view of the fact that when flowers of sulphur are present the extraction with carbon disulphide is incomplete, some authors have recommended the use of hot aniline as a solvent for the sulphur.

The solubility of sulphur in various solvents is shown in the following table: <sup>a</sup>

Solubility of sulphur in 100 parts (by weight) of various solvents.

Solvent.	Tempera- ture.	Parts (by weight) of sulphur dissolved.
Carbon disulphide	• <i>C.</i> 0 15	23.99 41.65
Do Do Do	22 38 ¢ 55 26	46.05 94.57 181.34 .965
Benzene Do Toluene Ether	20 71 23 23, 5	4.377 1.479 .972
Chloroform. Phenol Aniline.	22 174 130	1.205 16.35 85.96

a Boiling.

Of these solvents carbon disulphide and aniline are the ones that would appear to be of greatest practical value in analysis. Carbon tetrachloride, chloroform, and benzene have also been used with success as solvents for sulphur, but their use requires long-continued extraction.

Experiments have been made in the explosives laboratory of the bureau to determine the suitability of aniline as a solvent for sulphur in the analysis of black powder.

Extractions of both flowers of sulphur and brimstone with aniline heated to 130° to 140° showed only about 0.05 of 1 per cent insoluble material in each.

Gody, L., Traite théorique et pratique des matières explosives, 1997, p. 85. Biedermann, R., Chemiker Kalender, pt. 1, 1910, p. 291.

Several samples of black powder were analyzed, the sulphur being determined by means of extraction with hot aniline, and the results were compared with those obtained by the usual method of extraction with carbon disulphide. The extraction with the aniline was made by adding 10-c. c. portions of aniline, previously heated to  $130^{\circ}$  to  $135^{\circ}$  C. to the crucibles containing samples that had been extracted with water and dried in the usual manner, the hot aniline being drawn through by suction; this treatment was repeated from 5 to 12 times, using a total of 50 to 125 c. c. of aniline in different determinations. The last portions of aniline were removed by washing with a small amount of alcohol, and the residue dried at 100° C. The loss of weight was considered as the amount of sulphur present.

Comparative determinations of sulphur in black powder by extraction with carbon disulphide and aniline.

olqinois rovina xi	Sulphur extracted.			
Sample No.	With ear- bon disul- phide.	With aniline (130°).		
1 2 3	13.64 9.99 7.81	13.79 9.72 . 7.74		

Each of the above figures is the average of four to six closely agreeing results. This comparison shows that the aniline method gives very satisfactory results. Even as small an amount as 50 c. c. of aniline was found to be sufficient for complete extraction if each portion was allowed to stand a short time before sucking dry. The aniline may be readily recovered by distillation and used repeatedly.

A series of experiments were made to determine whether any difference in results would be effected by extracting the sulphur with carbon disulphide before the nitrate was extracted with water—that is, an inversion of the order of the extractions. A number of samples of black powder were analyzed by both methods with the results noted in the following tables. For comparison, determinations were made of the sulphur by precipitation as barium sulphate after oxidation with nitric acid and potassium chlorate.

74

wall allus dis , 2 -0

#### BLACK POWDER.

#### Results of analyses of black powder.

[Samples A, B, and C analyzed by C. A. Lambert; sample D analyzed by C. A. Taylor.] METHOD 1 (WATER EXTRACTION FIRST).

Sample.	Moisture.	Water extract.	Carbon disulphide extract.	Insoluble residue.	Sulphur determined as BaSO <sub>4</sub> .
	Per cent.	Per cent.	Per cent.	Per cent.	Per cent.
A	{ 0.16 .16	69.76 69.73	13.64 13.55	16.44 16.56	} 13.55
в	21 .21 .21	74.07 74.27	10.09	15.63	10.05
с	.36	78.88 78.98	7.87	12.89 12.98 12.84	7.89
D	.36 .47 .47	78.91 73.84 73.74	7.89 10.02 10.06	15.67 15.73	<u>}</u>
	.47	73.79	10.04	15.70	1

A	0.16	69.58 69.57	13.74 13.80	16.52 16.47	} 13.55
B	.21 .21	73.97 73.92	10.39 10.44	15.43 15.43	} 10.05
C	.36	78.45 78.54	8.47 8.49	12.72 12.61	7.89
D	.47 .47 .47	73.91 73.74 73.82	10.15 10.25 10.20	15.47 15.54 15.51	}

It will be noted that in every case a greater loss was obtained on extracting with carbon disulphide when such extraction preceded the extraction with water than when it followed the extraction with water. That a more correct value for the amount of sulphur present is obtained by first removing the water-soluble portion of the powder, is shown by the results of the gravimetric determination of sulphur as barium sulphate. The latter results agree closely with the loss on extraction with carbon disulphide after removal of the nitrate.

The differences in results noted above are not readily explained. That both sodium and potassium nitrates are practically insoluble in carbon disulphide was shown by extracting a number of dried samples of each of these nitrates with this solvent, losses of only 0.01 to 0.05 per cent being obtained. It was further demonstrated that the small amount of moisture present in the powder samples at the time of the extraction with carbon disulphide was not the cause of the high results of method 2. This was shown by extracting several samples of black powder with carbon disulphide both before and after drying in vacuum desiccators. On correcting all results to the sample in original condition it was found that the loss on extraction was practically the same in both cases. The results are shown in the table following. Effect of moisture in black powder on extraction with carbon disulphide before removal of nitrate.

Sample.	Moisture.		sture. Loss on extraction wi carbon disulphide.	
Sample.	Original sample.	Desiccated sample.	Original sample.	Desiccated sample.
E F G	Per cent. 0.30 .22 .32	Per cent.	Per cent. 13.82 10.02 7.94	Per cent. 13.93 9.99 7.92

[Determinations by C. A. Taylor.]

The method adopted by the Bureau of Mines for the analysis of black powder is as follows:

### BUREAU OF MINES METHOD OF ANALYSIS.

Moisture is determined by desiccating a 2-gram portion of the 80-mesh sample spread uniformly on a 3-inch watch glass for three days in a sulphuric-acid desiccator. Nitrates are determined by extraction with water, sulphur by extraction with carbon disulphide, and charcoal by weighing the dried insoluble residue. The soluble impurities (sulphates, chlorides, etc.) are determined separately and a direct determination of nitrate made by means of the nitrometer.

In the analysis of black powder, as in the analysis of all other explosives, the Bureau of Mines follows the standard methods outlined in this bulletin except when the presence of unusual constituents renders necessary additional separations or determinations or introduces new difficulties. As these conditions are seldom met in the analysis of the more simple explosives, such as dynamite and gelatin dynamite, but are not infrequently found in connection with short-flame explosives intended for use in coal mining, they will be taken up in a subsequent bulletin, which will consider the analysis of permissible explosives.

Distantia Sura

### PUBLICATIONS ON MINE ACCIDENTS AND TESTS OF EXPLOSIVES.

The following Bureau of Mines publications may be obtained free by applying to the Director, Bureau of Mines, Washington, D. C.:

BULLETIN 10. The use of permissible explosives, by J. J. Rutledge and Clarence Hall. 1912. 34 pp., 5 pls.

BULLETIN 15. Investigations of explosives used in coal mines, by Clarence Hall, W. O. Snelling, and S. P. Howell, with a chapter on the natural gas used at Pittsburgh, by G. A. Burrell, and an introduction by C. E. Munroe. 1911. 197 pp., 7 pls.

BULLETIN 17. A primer on explosives for coal miners, by C. E. Munroe and Clarence Hall, 61 pp., 10 pls. Reprint of United States Geological Survey Bulletin 423.

BULLETIN 20. The explosibility of coal dust, by G. S. Rice, with chapters by J. C.W. Frazer, Axel Larsen, Frank Haas, and Carl Scholz. 204 pp., 14 pls. Reprint of United States Geological Survey Bulletin 425.

BULLETIN 44. First national mine-safety demonstration, Pittsburgh, Pa., October 30 and 31, 1911, by H. M. Wilson and A. H. Fay, with a chapter on the explosion at the experimental mine, by G. S. Rice. 1912. 75 pp., 7 pls.

BULLETIN 46. An investigation of explosion-proof mine motors, by H. H. Clark. 1912. 44 pp., 6 pls.

BULLETIN 48. The selection of explosives used in engineering and mining operations, by Clarence Hall and S. P. Howell. 1913. 50 pp., 3 pls.

TECHNICAL PAPER 4. The electrical section of the Bureau of Mines, its purpose and equipment, by H. H. Clark. 1911. 12 pp.

TECHNICAL PAPER 6. The rate of burning of fuse as influenced by temperature and pressure, by W. O. Snelling and W. C. Cope. 1912. 28 pp.

TECHNICAL PAPER 7. Investigations of fuse and miners' squibs, by Clarence Hall and S. P. Howell. 1912. 19 pp.

TECHNICAL PAPER 11. The use of mice and birds for detecting carbon monoxide after mine fires and explosions, by G. A. Burrell. 1912. 15 pp.

TECHNICAL PAPER 12. The behavior of nitroglycerin when heated, by W. O. Snelling and C. G. Storm. 1912. 14 pp., 1 pl.

TECHNICAL PAPER 13. Gas analysis as an aid in fighting mine fires, by G. A. Burrell and F. M. Seibert. 1912. 16 pp.

TECHNICAL PAPER 17. The effect of stemming on the efficiency of explosives, by W. O. Snelling and Clarence Hall. 1912. 20 pp.

TECHNICAL PAPER 18. Magazines and thaw houses for explosives, by Clarence Hall and S. P. Howell. 1912. 34 pp., 1 pl.

TECHNICAL PAPER 19. The factor of safety in mine electrical installations, by H. H. Clark. 1912. 14 pp.

TECHNICAL PAPER 21. The prevention of mine explosions; report and recommendations, by Victor Watteyne, Carl Meissner, and Arthur Desborough. 12 pp. Reprint of United States Geological Survey Bulletin 369.

TECHNICAL PAPER 23. Ignition of mine gas by miniature electric lamps, by H. H. Clark. 1912. 5 pp.

TECHNICAL PAPER 24. Mine fires; a preliminary study, by G. S. Rice. 1912. 51 pp.

TECHNICAL PAPER 28. Ignition of mine gas by standard incandescent lamps, by H. H. Clark. 1912. 6 pp.

TECHNICAL PAPER 29. Training with mine-rescue breathing apparatus, by J. W. Paul. 1912. 16 pp.

MINERS' CIRCULAR 3. Coal-dust explosions, by G. S. Rice. 1911. 22 pp.

MINERS' CIRCULAR 4. The use and care of mine-rescue breathing apparatus, by J. W. Paul. 1911. 24 pp.

MINERS' CIRCULAR 5. Electrical accidents in mines; their causes and prevention, by H. H. Clark, W. D. Roberts, L. C. Ilsley, and H. F. Randolph. 1911. 10 pp., 3 pls.

MINERS' CIRCULAR 6. Permissible explosives tested prior to January 1, 1912, and precautions to be taken in their use, by Clarence Hall. 1912. 20 pp.

MINERS' CIRCULAR 9. Accidents from falls of roof and coal, by G. S. Rice. 1912. 16 pp.

MINERS' CIRCULAR 10. Mine fires and how to fight them, by J. W. Paul. 1912. 14 pp.

MINERS' CIRCULAR 11. Accidents from mine cars and locomotives, by L. M. Jones. 1912. 16 pp.

AL STRANG ALCONTROL

78

# INDEX.

I

А.	Page.
Abel test for stability. See Stability	7, Abei
test for.	
Ammonia dynamite, analysis of	57,58
constituents of	57
Ammonia gelatin dynamite, definitio	on of 56
Ammonium nitrate. See Nitrates.	
Antacid, gravimetric determination of	of 47
Ash, in black powder, determination	of 72,73
Ash, in dynamite, determination of	50

### B.

"Bank powder," composition of	64
Beri, K., and Jurrissen, A. W., nitrogen-deter-	
mination method of	63
Black blasting powder, definition of	65
Black powder, analysis of, method of	76
composition of	66
granulation of, determination of	66
sizes of	67
moisture in, determination of	69
results of analyses of	75
sample of, preparation of	(8
Black powder and gunpowder, difference be-	
tween	66
"Blasting gelatin," composition of	54

#### C.

Calcium in dynamite, determination of	46
Calcium carbonate in dynamite, determina-	
tion of	53
Cartridge of dynamite, construction of	13
volume of, determination of	8
Charcoal, in black powder, determination of.	69-72
Colophony. See Rosin.	

### D.

Densimeter, description of		68
figure showing		68
Density, absolute, definition of		67
determination of apparatus for		68
Density, gravimetric, definition of		67
determination of	7,8,	67
Desiccation of dynamite, method of	28,	29
efficiency of agents for		24
time required for		20
use of sulphuric acid in	20,	24
use of vacuum in		
without desiccating agent, results of		26
Desiccator, Hempel, efficiency of		21
Scheibler, efficiency of	21-	-24
Dunn, Col. B. W., work of		9
Dynamite, analysis of	7,	14
variations in methods of	50,	51
results of	51,	57
cartridge of, segregation in		15
composition of		6
definition of		6

ynamite-Continued.	Page.
moisture in, changes of	15-16
determination of	19
effect of temperature on	22-23
figure showing	23
methods for	. 19
use of vacuum in	
variations in method of	52
Pittsburgh testing station, composition	
of	5
qualitative examination of	16-19
sample of, preparation of	
segregation in	
E.	

Ether, anhydrous, extractive power of	33,34
as extractive agent, use of	40-41
Extraction of dynamite with ether	30
apparatus for	30,31
effect of moisture on	
methods of	
Exudation of nitroglycerin, centrifugal test	
for	9,10
apparatus used in	9
method employed in	9
40° test for	8,9
pressure test for	9

### F.

Fuse powder	, description	of	66
-------------	---------------	----	----

### G.

Gelatin dynamite, composition of	54
moisture in, determination of	54
nitrocellulose in, determination of	55
preparation of sample of	54
sulphur in, determination of	55
Gody, L., work of	72
Gravimetric balance, view of	32
Gunpowder, composition of	66

### H.

Hempel desiccator, efficiency of Hyde, A. L., work of	21 40
I.	
Infusorial earth, view of	
J.	
Judson, E., work of	64
Judson powder, composition of	
Jurrissen and Berl, method of	63

### L.

61
36
37
45
36

Magnesium in dynamite, determination of	46
Merrill, G. P., work of	49, 50
Moisture in dynamite. See Dynamite, mois-	15 211
ture in.	
Moisture in black powder, determination of	69
results of	70
Munroe, C. E., work of	5
the state of this carry state Characteristic	

Nitrates in black powder, calculation of	71,72
extraction of	70,71
in dynamite, determination of 44,53,	58-60
Nitrocellulose, determination of	55
Nitroglycerin, absorbents for	6,49
classification of	6
determination of	35
apparatus used in	35,36
extraction of, with ether	30
test for	16, 17
in low-freezing dynamite, freezing point of	61
Nitrosubstitution compounds, method of	2160.
determining	62
Nitrosubstitution products, color reactions of.	18
color test for	17
P	
The second	
Potassium in black powder, determination of.	71

Potassium nitrate. See Nitrates.

Railroad powder, composition of..... 64 Reflux-condenser method of extraction..... 30-32 Resin in dynamite, determination of ...... 41, 42 S.

Scheibler desiccator, efficiency of ...... 21, 24 Segregation in dynamite. See Dynamite, segregation in.

> . 43 \*

Sodium nitrate. See Nitrates.	
Specific gravity, apparent, determination of	7,8
Specific gravity, true. See Density, absolute.	
Stability of explosives, A bel test for	10-12
apparatus used in	11-12
time required for	12
Starch in dynamite, determination of, appara-	
tus for	43
method of	47
materials included in	47
Sulphur in black powder, determination of	72-74
effect of temperature on	70
in dynamite, determination of	41,42
extraction of	30
test for	17
solubility of, in acetic acid	42
T.	
Trinitrotoluene in dynamite, test for	17
υ.	
Universal tube for nitrometer, advantage of	38
description of	38

determination of	
examination of	
view of	
ampelmeier, T. J., work of	

W. .

Z.

view of.....

Watts, work of .....

Wiley extractor, description of.....

Wood pulp, analyses of.....

use of.....

view of.....

Water. See Moisture.

Wrampelmeier, T. J.,

36

72

31

31

32

48


53

49

50

9

Zinc in dynamite, determination of ..... 46,58



#### THIS BOOK IS DUE ON THE LAST DATE STAMPED BELOW

AN INITIAL FINE OF 25 CENTS WILL BE ASSESSED FOR FAILURE TO RETURN THIS BOOK ON THE DATE DUE. THE PENALTY WILL INCREASE TO 50 CENTS ON THE FOURTH DAY AND TO \$1.00 ON THE SEVENTH DAY OVERDUE.

